

TABLE OF CONTENTS

04	DRIVERS
12	JUNIORS
14	FAIRWAYS / HYBRIDS
22	IRONS
35	WEDGES
52	PUTTERS
70	ARCCOS CADDIE
71	COMPLETE SETS
75	ACCESSORIES





The DARKSPEED drivers feature an improved aero shape, a larger PWRSHELL Face, and a lower and more forward PWR-BRIDGE to deliver more ball speed and distance. Three models (LS, X, and MAX) utilize specific weighting configurations to tailor performance for each player target.

DRIVER TECHNOLOGY

Designed by Aerospace Engineers, the Darkspeed Drivers feature dramatic improvements in aero shaping and internal and external technologies to deliver out of this world speed.

LARGER PWRSHELL H.O.T. FACE

A 10% larger PWRSHELL L-cup face maximizes launch and distance, while an A.I. designed H.O.T. Face delivers more efficient speed & spin across the clubface.

LOWER & MORE FORWARD PWR-BRIDGE

A lower and more forward positioning of the suspended PWR-BRIDGE weight unleashes even faster ball speeds.



CARBON CROWN AND SOLE

A lightweight carbon crown and sole piece replaces Titanium, allowing for better redistribution of weight to improve mass properties.

FASTER AERO SHAPING

An improved aero shape features a streamlined topline radius, a higher crown peak, raised skirt and reduced clubface surface area to maximize speed.

ENHANCED TRAJECTORY TUNING

The LS, X, and MAX models feature more adjustability options for a better ability to optimize spin & forgiveness.

The LS model features a Tour inspired shape for better players that demand low spin and low launch for maximum workability and control.





REFINED AERODYNAMIC DESIGN

An improved aero shape features a streamlined face to topline radius, a higher crown peak, raised skirt and reduced clubface surface area to maximize speed.

TOUR INSPIRED SHAPING

A refined clubhead shape features a reduced visual footprint at address that promotes workability and control.

LARGER PWRSHELL WITH A.I. DESIGNED H.O.T. FACE

A 10% larger PWRSHELL L-cup face creates more robust distance, while an A.I. designed H.O.T. Face delivers more efficient speed & spin across the clubface.

UNLOCK FASTER BALL SPEED

A lower and more forward positioning of the suspended PWR-BRIDGE weight unleashes even faster ball speeds.

MAX WORKABILITY WITH ADDED FORGIVENESS

Adjustable heel and toe weights are now complemented with a third back weight, allowing for additional adjustment to optimize spin & forgiveness.

Free Arccos sensors with purchase

UVP: 599€

LOFT	LOFT & LIE SETTINGS	WEIGHT Adjustability	LENGTH	SHAFT OFFERING / FLEX / SWING WEIGHT	RH/LH
	-1.5° -1° -1°D STD° STD°D +1° +1°D +1.5°				
8.0°*	6.5° 7.0° 7.0°D 8.0 ° 8.0°D 9.0° 9.0°D 9.5° (55.50°) (55.80°) (56.10°) (54.20°) (56.80°) (54.80°) (56.10°) (55.50°)	HEEL/TOE/BACK	45.50"	UST LIN-Q M40X White 6 (F5 - X, F4 - S): D3 HZRDUS Black Gen 4 60 (S): D4	RH
9.0°	7.5° 8.0° 8.0°D 9.0 ° 9.5°D 10.0° 10.0°D 10.5° (57.00°) (56.30°) (57.60°) (55.70°) (58.30°) (56.30°) (57.60°)	HEEL/TOE/BACK	45.50"	UST LIN-Q M40X White 6 (F5 - X, F4 - S): D3 HZRDUS Black Gen 4 60 (S): D4	RH/*LH
10.5°	9.0° 9.5° 9.5°D 10.5° 10.5°D 11.5° 11.5°D 12.0° (57.00°) (56.30°) (57.60°) (55.70°) (58.30°) (56.30°) (57.60°) (57.00°) ***********************************	HEEL/TOE/BACK	45.50"	UST LIN-Q M40X White 6 (F4 - S): D3 HZRDUS Black Gen 4 60 (S): D4 UST LIN-Q M40X Blue 6 (F4 - S, F3 - R): D2.5	RH/*LH

GRIP	SHAFT	COLORS
GRIP0195 Lamkin Crossline Black STD 58R (48g)	• UST LIN-Q M40X Blue 6 (67g) (F4 - 5, F3 - R)	 Crown Color: Satin Black Carbon
	 UST LIN-Q M40X White 6 (67g) (F5 - X, F4 - S) 	
•	LING ATTION OF BELLEVILLE	
	Project X HZRDUS Black Gen 4 Matte Finish (60g) (6.0 - S)	



The X model is designed for Tour and amateurs seeking a fast, low spin head that offers medium launch and plenty of forgiveness.





REFINED AERODYNAMIC DESIGN

An improved aero shape features a streamlined face to topline radius, a higher crown peak, raised skirt and reduced clubface surface area to maximize speed.

TOUR INSPIRED SHAPING

A refined clubhead shape features an elevated look at address that promotes workability and control wtih added forgiveness.

LARGER PWRSHELL WITH A.I. DESIGNED H.O.T. FACE

A 10% larger PWRSHELL L-cup face creates more robust distance, while an A.I. designed H.O.T. Face delivers more efficient speed & spin across the clubface.

UNLOCK FASTER BALL SPEED

A lower and more forward positioning of the suspended PWR-BRIDGE weight unleashes even faster ball speeds.

BLEND OF FORGIVENESS & SPIN CONTROL

A back weight is now accompanied by a second forward weight, allowing for additional spin tuning control.

Free Arccos sensors with purchase

UVP: 599€

LOFT	LOFT & LIE SETTINGS	WEIGHT Adjustability	LENGTH	SHAFT OFFERING / FLEX / SWING WEIGHT	RH/LH
	-1.5° -1° -1°D STD° STD°D +1° +1°D +1.5°				
9.0°	7.5° 8.0° 8.0°D 9.0 ° 9.0°D 10.0° 10.0°D 10.5° (57.50°) (56.80°) (58.10°) (56.20°) (58.80°) (56.80°) (58.10°) (57.50°) ************************************	MID/BACK	45.50"	UST LIN-Q M40X White 6 (F5 - X, F4 - S): D2.5 UST LIN-Q M40X Blue 6 (S - D2.5, R - D2) HZRDUS Black Gen 4 60 (S): D3.5	RH/*LH
10.5°	9.0° 9.5° 9.5°D 10.5° 10.5°D 11.5° 11.5°D 12.0° (58.50°) (57.80°) (59.10°) (57.20°) (59.80°) (57.80°) (59.10°) (58.50°)	MID/BACK	45.50"	UST LIN-Q M40X White 6 (F4 - 5): D2.5 UST LIN-Q M40X Blue 6 (5 - D2.5, R - D2) UST LIN-Q M40X Red 6 (F2 - A): D1.5 MCA Kai'li Blue 60 (5, R): D4	RH/LH
12.0°*	10.5° 11.0° 11.0°D 12.0° 12.0°D 13.0° 13.0°D 13.5° (58.50°) (57.80°) (59.10°) (57.20°) (59.80°) (57.80°) (59.10°) (58.50°)	MID/BACK	45.50"	MCA Kai'li Blue 60 (R): D4 Project HZRDUS Red CB (A): D1	RH

GRIP	SHAFT	COLORS
GRIP0195 Lamkin Crossline Black STD 58R (48g)	 Project X HZRDUS Red CB 50 (52g) (5.0 - A) UST LIN-Q M40X Red 5 (58g) (F2 - A) UST LIN-Q M40X Blue 6 (67g) (F4 - 5, F3 - R) MCA Kai'li Blue 60 (66.5g) (S, R) UST LIN-Q M40X White 6 (67g) (F5 - X, F4 - S) 	Crown Color: Satin Black Carbon Accent Colors: Blue Aluo mox M

* Kai'li Blue, LinQ White Custom fit

The MAX model delivers draw-bias and unrivaled stability in a low-mid spin design for ultimate distance and accuracy.





REFINED AERODYNAMIC DESIGN

An improved aero shape features a streamlined face to topline radius, a higher crown peak, raised skirt and reduced clubface surface area to maximize speed.

SHAPED FOR SPEED AND FORGIVENESS

A refined clubhead shape blends speed with forgiveness for an elevated look at address that inspires maximum confidence on the tee.

A 10% larger PWRSHELL L-cup face maximizes launch and distance, while an A.I. designed H.O.T. Face delivers more efficient speed & spin across the clubface.

UNLOCK FASTER BALL SPEED

A lower and more forward positioning of the suspended PWR-BRIDGE weight $\,$ unleashes even faster ball speeds.

MAX FORGIVENESS & DRAW-BIASED CONTROL

Adjustable back and heel weight positions allow you to fine-tune draw bias in our most forgiving driver head.



П	V	P	5	9	9

LOFT	LOFT & LIE SETTINGS	WEIGHT Adjustability	LENGTH	SHAFT OFFERING / FLEX / SWING WEIGHT	RH/LH
	-1.5° -1° -1°D STD° STD°D +1° +1°D +1.5°				
9.0°*	7.5° 8.0° 8.0°D 9.0° 9.0°D 10.0° 10.0°D 10.5° (59.50°) (58.80°) (60.10°) (58.20°) (60.80°) (58.80°) (60.10°) (59.50°)	BACK/HEEL	45.50"	UST LIN-Q M40X Red 6 (F4 - S, F3 - R): D1.5	RH
10.5°	9.0° 9.5° 9.5°D 10.5 ° 10.5°D 11.5° 11.5°D 12.0° (60.50°) (59.80°) (61.10°) (59.20°) (61.80°) (59.80°) (61.10°) (60.50°)	BACK/HEEL	45.50"	UST LIN-Q M40X Red 6 (F4 - S, F3 - R): D1.5 Project HZRDUS Red CB (R, A): D1	RH/LH
12.0°*	10.5° 11.0° 11.0°D 12.0 ° 12.0°D 13.0° 13.0°D 13.5° (60.50°) (59.80°) (61.10°) (59.20°) (61.80°) (59.80°) (61.10°) (60.50°)	BACK/HEEL	45.50"	Project HZRDUS Red CB (R, A): D1	RH/*LH

GRIP	SHAFT	COLORS
GRIP0195 Lamkin Crossline Black STD 58R (48g)	 Project X HZRDUS Red CB 50 (52g) (R, A) UST LIN-Q M40X Red 50 (F4 - S, F3 - R) (57g) 	Crown Color: Satin Black Carbon Accent Colors: Red



The MAX Women's model delivers draw-bias and unrivaled stability in a mid spin design for ultimate distance and accuracy.





REFINED AERODYNAMIC DESIGN

An improved aero shape features a streamlined face to topline radius, a higher crown peak, raised skirt and reduced clubface surface area to maximize speed.

SHAPED FOR SPEED AND FORGIVENESS

A refined clubhead shape blends speed with forgiveness for an elevated look at address that inspires maximum confidence on the tee.

MORE ROBUST LAUNCH

A 10% larger PWRSHELL L-cup face maximizes launch and distance, while an A.I. designed H.O.T. Face delivers more efficient speed & spin across the clubface.

UNLOCK FASTER BALL SPEED

A lower and more forward positioning of the suspended PWR-BRIDGE weight $\,$ unleashes even faster ball speeds.

MAX FORGIVENESS & DRAW-BIASED CONTROL

Adjustable back and heel weight positions allow you to fine-tune draw bias in our most forgiving driver head.



Free Arccos sensors with purchase

LOFT	LOFT & LIE SETTINGS	WEIGHT Adjustability	LENGTH	SHAFT OFFERING / FLEX / SWING WEIGHT	RH/LH
	-1.5° -1° -1°D STD° STD°D +1° +1°D +1.5°				
10.5°*	9.0° 9.5° 9.5°D 10.5° 10.5°D 11.5° 11.5°D 12.0° (60.50°) (59.80°) (61.10°) (59.20°) (61.80°) (59.80°) (61.10°) (60.50°)	BACK/HEEL	44.00"	UST Helium Nanocore 4F1 (L): C5	RH/*LH
12.0°	10.5° 11.0° 11.0°D 12.0° 12.0°D 13.0° 13.0°D 13.5° (60.50°) (59.80°) (61.10°) (59.20°) (61.80°) (59.80°) (61.10°) (60.50°) *LH custom only	BACK/HEEL	44.00"	UST Helium Nanocore 4F1 (L): C5	RH/*LH

GRIP	SHAFT	COLORS
GRIP0197 Lamkin Crossline Black Undersize 60R (45g)	• UST Helium Nanocore 4F1 (43g)	 Crown Color: Gloss Black Carbon
	HE LIUM	 Accent Colors: Cool Blue / Silver

UVP: 599€

The MAX Junior model delivers draw-bias and unrivaled stability in a low-mid spin design for ultimate distance and accuracy. Juniors receive a free shaft upgrade with their purchase as they grow into their game.











REFINED AERODYNAMIC DESIGN

An improved aero shape features a streamlined face to topline radius, a higher crown peak, raised skirt and reduced clubface surface area to maximize speed.

SHAPED FOR SPEED AND FORGIVENESS

A refined clubhead shape blends speed with forgiveness for an elevated look at address that inspires maximum confidence on the tee.

MORE ROBUST LAUNCH

A 10% larger PWRSHELL L-cup face maximizes launch and distance, while an A.I. designed H.O.T. Face delivers more efficient speed & spin across the clubface.

UNLOCK FASTER BALL SPEED

A lower and more forward positioning of the suspended PWR-BRIDGE weight unleashes even faster ball speeds.

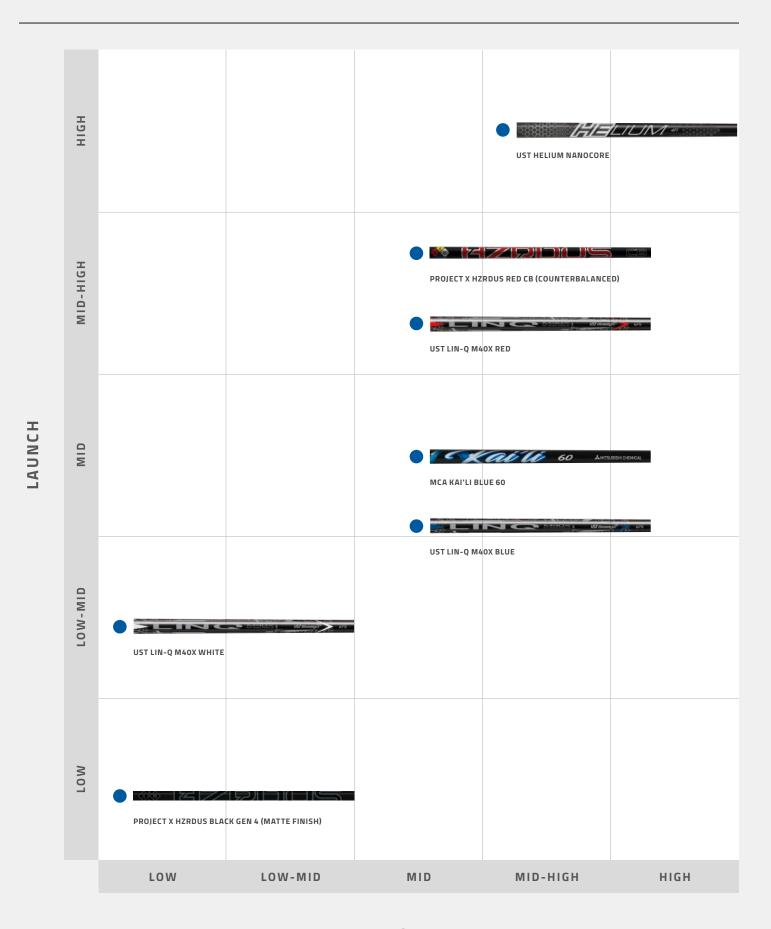
MAX FORGIVENESS & DRAW-BIASED CONTROL

Adjustable back and heel weight positions allow you to fine-tune draw bias in our most forgiving driver head.

UVP: 479€

LOFT	LOFT & LIE SETTINGS	WEIGHT Adjustability	LENGTH	SHAFT OFFERING / FLEX / SWING WEIGHT	RH/LH
	-1.5° -1° -1°D STD° STD°D +1° +1°D +1.5°				
12.0°	10.5° 11.0° 11.0°D 12.0 ° 12.0°D 13.0° 13.0°D 13.5° (60.50°) (59.80°) (61.10°) (59.20°) (61.80°) (59.80°) (61.10°) (60.50°)	BACK/HEEL	39.00" (8-9 yrs) 41.00" (10-11 yrs) 43.00" (12-14 yrs)		RH

GRIP	SHAFT	COLORS
GRIP0197 Lamkin Crossline Black Undersize 60R (45g)	• Cobra Junior Graphite (high launch / high spin)	Crown Color: Satin Black Carbon Accent Colors: Red



FAIRWAY TECHNOLOGY

The LS model is our first fairway featuring a Titanium construction, delivering driver-like performance, and significant distance gains compared to a traditional fairway design



CARBON CROWN

A lightweight carbon crown replaces

Titanium, allowing for better redistribution
of weight to improve mass properties.

LARGER PWRSHELL H.O.T. FACE

An A.I. designed PWRSHELL H.O.T. Face features an optimized variable thickness pattern that delivers more efficient speed & spin across the clubface.

TUNGSTEN WEIGHTING

Internal tungsten weights are strategically positioned in the heel and toe areas to improve stability for tighter dispersion and pinpoint accuracy.

ENHANCED TRAJECTORY TUNING

In the LS model, adjustable heel and toe weights are now complemented with a third back weight, allowing for additional adjustment to optimize spin & forgiveness.



A lower and more forward positioning of the suspended PWR-BRIDGE weight unleashes even faster ball speeds.



FAIRWAY

The LS model features our first ever Titanium fairway construction for driver-like performance in a refined clubhead shape tailored for precise shot shaping.





TOUR INSPIRED SHAPING

Subdued clubhead styling inspires a Tour-validated look and feel at address.

TITANIUM CONSTRUCTION

A multi-material construction blends a lightweight 8-1-1 Titanium body and face, and a carbon crown to improve weight distribution for more distance.

TIGHTER DESPERSION WITH TUNGSTEN WEIGHTING

Internal and external tungsten weights are strategically positioned in the heel and toe areas to improve stability for tighter dispersion and pinpoint accuracy.

FASTER BALL SPEED

The PWRSHELL insert and suspended PWR-BRIDGE design create a more flexible face and sole for penetrating launch and maximum ball speed.

SPEED & SPIN OPTIMIZATION

An A.I. designed H.O.T. Face features an optimized variable thickness pattern that delivers more efficient speed & spin across the clubface.

MAX WORKABILITY WITH ADDED FORGIVENESS

Adjustable heel and toe weights are now complemented with a third back weight, allowing for additional adjustment to optimize spin & forgiveness.



Free Arccos sensors with purchase

UVP: 449€

CLUB	LOFT & LIE SETTINGS	WEIGHT Adjustability	LENGTH	SHAFT OFFERING / FLEX / SWING WEIGHT	RH/LH
	-1.5° -1° -1°D STD° STD°D +1° +1°D +1.5°				
3+	11.5° 12.0° 12.0°D 13.0° 13.0°D 14.0° 14.0°D 14.5° (57.00°) (56.30°) (57.60°) (55.70°) (58.30°) (56.30°) (57.60°)	HEEL/TOE/BACK	43.00"	UST LIN-Q M40X White 7 (F5 - X, F4 - S): D1.5	RH
3	13.0° 13.5° 13.5°D 14.5° 14.5°D 15.5° 15.5°D 16.0° (57.00°) (56.30°) (57.60°) (55.70°) (58.30°) (56.30°) (57.60°)	HEEL/TOE/BACK	43.00"	UST LIN-Q M40X White 7 (F5 - X, F4 - S): D1.5	RH/LH
5	16.0° 16.5° 16.50°D 17.5° 17.5°D 18.0° 18.5°D 19.0° (57.50°) (56.80°) (58.10°) (56.20°) (58.80°) (56.80°) (58.10°) (57.50°)	HEEL/TOE/BACK	42.50"	UST LIN-Q M40X White 7 (F4 - S): D2.5	RH/LH

GRIP	SHAFT	COLORS
• GRIPO195 Lamkin Crossline Black STD 58R (48g)	• UST LIN-Q M40X White 7 (75g) (F5 - X, F4 - S)	Crown Color: Satin Black Carbon

The X model is designed for versatile shot making and plenty of forgiveness to make your long game more consistent.





MORE LAUNCH. MORE BALL SPEED.

The PWRSHELL insert and suspended weight PWR-BRIDGE design create a more flexible face and sole to maximize launch and ball speed.

SPEED & SPIN OPTIMIZATION

An A.I. designed H.O.T. Face features an optimized variable thickness pattern that delivers more efficient speed & spin across the clubface.

FORGIVENESS & HIGH LAUNCH

A back weight is utilized to promote high, towering ball flights for maximum carry distance.

TIGHTER DESPERSION

A lightweight carbon crown improves weight distribution to position the CG lower and further back, creating a more playable clubhead.

Free Arccos sensors with purchase

UVP: 349€

CLUB	LOFT & LIE SETTINGS	WEIGHT Adjustability	LENGTH	SHAFT OFFERING / FLEX / SWING WEIGHT	RH/LH
	-1.5° -1° -1°D STD° STD°D +1° +1°D +1.5°				
3	13.5° 14.0° 14.0°D 15.0 ° 15.0°D 16.0° 16.0°D 16.5° (58.00°) (57.30°) (58.60°) (56.70°) (59.30°) (57.30°) (58.60°) (58.00°) *LH stock available in UST LIN-Q Blue 6 (S,R) only (all other LH sku's available in custom)	FIXED BACK	43.00"	UST LIN-Q M40X Blue 6 (F5 - X, F4 - S, F3 - R): D0.5 UST LIN-Q M40X Red 5 (F2 - A): C9	RH/*LH
3 HF*	15.0° 15.5° 15.5°D 16.5° 16.5°D 16.0° 16.0°D 16.5° (58.00°) (57.30°) (58.60°) (56.70°) (59.30°) (57.30°) (58.60°)	FIXED BACK	43.00"	UST LIN-Q M40X Blue 6 (F4 - S, F3 - R): D0.5 UST LIN-Q M40X Red 5 (F2 - A): C9	RH
5	16.5° 17.0° 17.0°D 18.0 ° 18.0°D 19.0° 19.0°D 19.5° (58.75°) (58.00°) (59.40°) (57.50°) (60.10°) (58.00°) (59.40°) (58.75°) ************************************	FIXED BACK	42.50"	UST LIN-Q M40X Blue 6 (F4 - S, F3 - R): D0.5 UST LIN-Q M40X Red 5 (F2 - A): C9	RH/*LH
7	19.5° 20.0° 20.0°D 21.0 ° 21.0°D 22.0° 22.0°D 22.5° (59.50°) (58.80°) (60.10°) (58.20°) (60.80°) (58.80°) (60.10°) (59.50°) ************************************	FIXED BACK	42.00"	UST LIN-Q M40X Blue 6 (F4 - S, F3 - R): D0.5	RH/*LH

GRIP	SHAFT	COLORS
GRIP0195 Lamkin Crossline Black STD 58R (48g)	 UST LIN-Q M40X Red 5 (58g) (F2 - A) UST LIN-Q M40X Blue 6 (67g) (F5 - X, F4 - S, F3 - R) 	Crown Color: Satin Black Carbon Accent Colors: Blue



The MAX model features tunable draw-bias and unrivaled stability to inspire maximum confidence from the fairway or off the tee.





MORE LAUNCH. MORE BALL SPEED.

The PWRSHELL insert and suspended weight PWR-BRIDGE design create a more flexible face and sole to maximize launch and ball speed.

SPEED & SPIN OPTIMIZATION

An A.I. designed H.O.T. Face features an optimized variable thickness pattern that delivers more efficient speed & spin across the clubface.

MAX FORGIVENESS & DRAW-BIASED CONTROL

Adjustable back and heel weight positions allow you to fine-tune draw bias in our most forgiving head.

TIGHTER DESPERSION

A lightweight carbon crown improves weight distribution to position the CG lower and further back, creating a more playable clubhead.

Free Arccos sensors with purchase

UVP: 349€

CLUB	LOFT & LIE SETTINGS	WEIGHT Adjustability	LENGTH	SHAFT OFFERING / FLEX / SWING WEIGHT	RH/LH
	-1.5° -1° -1°D STD° STD°D +1° +1°D +1.5°				
3	14.0° 14.5° 14.5° 15.5° 15.5° 16.5° 16.5° 16.5° 17.0° (59.00°) (58.30°) (59.60°) (57.70°) (60.30°) (58.30°) (59.60°) (59.00°) (59.00°) (59.00°) (59.00°)	BACK/HEEL	43.00"	UST LIN-Q M40X Red 5 (F4 - S, F3 - R, F2 - A): C9.5	RH/*LH
5	17.0° 17.5° 17.5°D 18.5 ° 18.5°D 19.5° 19.5°D 20.0° (59.75°) (59.00°) (60.40°) (58.50°) (61.10°) (59.00°) (60.40°) (59.75°) *LH custom only	BACK/HEEL	42.50"	UST LIN-Q M40X Red 5 (F4 - S, F3 - R, F2 - A): C9.5	RH/*LH
7	20.0° 20.5° 20.5°D 21.5 ° 21.5°D 22.5° 22.5°D 23.0° (60.50°) (59.80°) (61.10°) (59.20°) (61.80°) (59.80°) (61.10°) (60.50°) *LH custom only	BACK/HEEL	42.00"	UST LIN-Q M40X Red 5 (F3 - R, F2 - A): C9.5	RH/*LH

GRIP	SHAFT	COLORS
GRIP0195 Lamkin Crossline Black STD 58R (48g)	■ UST LIN-Q M40X Red 5 (58g) (F4 - S, F3 - R, F2 - A)	Crown Color: Satin Black Carbon
	Millioning 65	Accent Colors: Red

The MAX Women's model features tunable draw-bias and unrivaled stability to inspire maximum confidence from the fairway or off the tee.





MORE LAUNCH. MORE BALL SPEED.

The PWRSHELL insert and suspended weight PWR-BRIDGE design create a more flexible face and sole to maximize launch and ball speed.

SPEED & SPIN OPTIMIZATION

An A.I. designed H.O.T. Face features an optimized variable thickness pattern that delivers more efficient speed & spin across the clubface.

MAX FORGIVENESS & DRAW-BIASED CONTROL

Adjustable back and heel weight positions allow you to fine-tune draw bias in our most forgiving head.

TIGHTER DESPERSION

A lightweight carbon crown improves weight distribution to position the CG lower and further back, creating a more playable clubhead.

Free Arccos sensors with purchase

UVP: 349€

CLUB	LOFT & LIE SETTINGS	WEIGHT Adjustability Lenc	GTH SHAFT OFFERING / FLEX / SWING WEIGHT	RH/LH
	-1.5° -1° -1°D STD° STD°D +1° +1°D +1.5°			
3	17.0° 17.5° 17.5°D 18.5° 18.5°D 19.5° 19.5°D 20.0° (59.75°) (59.00°) (60.40°) (58.50°) (61.10°) (59.00°) (60.40°) (59.75°)	BACK/HEEL 41.75	5" UST Helium Nanocore 4F1 (L): C4	RH/*LH
5	20.0° 20.5° 20.5°D 21.5° 21.5°D 22.5° 22.5°D 23.0° (60.50°) (59.80°) (61.10°) (59.20°) (61.80°) (59.80°) (61.10°) (60.50°)	BACK/HEEL 41.25	5" UST Helium Nanocore 4F1 (L): C4	RH/*LH
7	23.0° 23.5° 23.5°D 24.5 ° 24.5°D 25.5° 25.5°D 26.0° (61.25°) (60.55°) (61.90°) (59.90°) (62.60°) (60.55°) (61.90°) (61.25°)	BACK/HEEL 40.75	5" UST Helium Nanocore 4F1 (L): C4	RH

GRIP	SHAFT	COLORS
GRIP0197 Lamkin Crossline Black Undersize 60R (45g)	UST Helium Nanocore 4F1 (43g) SHELIUM	Crown Color: Gloss Black Carbon Accent Colors: Cool Blue / Silver



The DARKSPEED hybrid blends distance and high launch to provide more forgiveness on longer approach shots and adaptability across different lies.





CONFIDENCE INSPIRING SHAPE

A deep body design paired with a high bounce leading edge provides improved turf interaction and stability through any turf condition.

FASTER BALL SPEED

The PWRSHELL insert and suspended PWR-BRIDGE design create a more flexible face and sole for penetrating launch and maximum ball speed.

SPEED & SPIN OPTIMIZATION

An A.I. designed H.O.T. Face features an optimized variable thickness pattern that delivers more efficient speed & spin across the clubface.

FORGIVENESS & HIGH LAUNCH

A 12g sole weight is positioned as low as possible to promote high, towering ball flights for maximum carry distance.

Free Arccos sensors with purchase

UVP: 299€

CLUB	LOFT	LIE ANGLE	LENGTH	SHAFT OFFERING / FLEX / SWING WEIGHT	RH/LH
2 H	17.0°	57.50°	41.50"	KBS PGI 85 (S): D1	RH
3 H	19.0°	58.00°	40.75"	KBS PGI 85 (S): D1, PGI 75 (R): D0	RH/*LH
4H	21.0°	58.50°	40.00"	KBS PGI 85 (S): D1, PGI 75 (R): D0, PGI 65 (A): C9	RH/*LH
5H	24.0°	59.00°	39.25"	KBS PGI 85 (S): D1, PGI 75 (R): D0, PGI 65 (A): C9	RH/*LH
*6H	28.0°	59.50°	38.50"	*Custom Only	*RH

3H: LH stock available in stiff flex only 4H: LH stock available in reg flex only

*LH custom only (5H)

GRIP	SHAFT	COLORS
GRIP0195 Lamkin Crossline Black STD 58R (48g)	• KBS PGI 85 (80g), KBS PGI 75 (70g), KBS PGI 65 (60g)	• Crown Color: Satin Black
	FIRST POT BANKE 75 R	
		Ajuo
		*Custom or

A ONE Length configuration allows you to utilize one repeatable setup and swing for increased confidence and consistency from every distance.





CONSISTENCY OF ONE LENGTH

Utilize one repeatable setup and swing for increased confidence and consistency from every distance.

CONFIDENCE INSPIRING SHAPE

A deep body design paired with a high bounce leading edge provides improved turf interaction and stability through any turf condition.

The PWRSHELL insert and suspended PWR-BRIDGE design create a more flexible face and sole for penetrating launch and maximum ball speed.

SPEED & SPIN OPTIMIZATION

An A.I. designed H.O.T. Face features an optimized variable thickness pattern that delivers more efficient speed & spin across the clubface.

FORGIVENESS & HIGH LAUNCH

A 12g sole weight is positioned as low as possible to promote high, towering ball flights for maximum carry distance.



UVP: 299€

CLUB	LOFT	LIE ANGLE	LENGTH	SHAFT OFFERING / FLEX / SWING WEIGHT	RH/LH
3H*	19.0°	63.00°	37.25"	KBS PGI 85 (S: C9.5), 75 (R: C9)	RH
4H	21.0°	62.50°	37.25"	KBS PGI 85 (S: C9.5), 75 (R: C9)	RH
5H	24.0°	62.00°	37.25"		RH

GRIP	SHAFT	COLORS
GRIP0196 Lamkin Crossline Black STD 58R (48g)	• KBS PGI 85 (80g), KBS PGI 75 (70g)	Crown Color: Satin Black Accent Colors: Blue/Red



The DARKSPEED Women's hybrid blends distance and high launch to provide more forgiveness on longer approach shots and adaptability across different lies.







CONFIDENCE INSPIRING SHAPE

A deep body design paired with a high bounce leading edge provides improved turf interaction and stability through any turf condition.

FASTER BALL SPEED

The PWRSHELL insert and suspended PWR-BRIDGE design create a more flexible face and sole for penetrating launch and maximum ball speed.

SPEED & SPIN OPTIMIZATION

An A.I. designed H.O.T. Face features an optimized variable thickness pattern that delivers more efficient speed & spin across the clubface.

FORGIVENESS & HIGH LAUNCH

A 12g sole weight is positioned as low as possible to promote high, towering ball flights for maximum carry distance.



UVP: 299€

CLUB	LOFT	LIE ANGLE	LENGTH	SHAFT OFFERING / FLEX / SWING WEIGHT	RH/LH
4H	21.0°	58.50°	39.00"	KBS PGI 55 (Ladies flex): C3.5	RH/*LH
5H	24.0°	59.00°	38.25"	KBS PGI 55 (Ladies flex): C3.5	RH/*LH
6Н	28.0°	59 50°	37 50"		RH/*I H
6H 7H	28.0° 31.0°	59.50° 60.00°	37.50"	KBS PGI 55 (Ladies flex): C3.5 KBS PGI 55 (Ladies flex): C3.5	RH/*LH RH

*LH custom only



IRON TECHNOLOGY

Unlock your distance potential with an all new hollow construction that creates our longest and most robust iron design yet.

LARGER PWRSHELL H.O.T. FACE


A larger PWRSHELL L-cup face maximizes launch and distance, while an A.l. designed H.O.T. Face delivers more efficient speed & spin across the clubface.

SOFTER FOAM MICROSPHERES

The hollow cavity is filled with a softer 920D foam material that damps vibrations for improved sound and feel.

HOLLOW BODY CONSTRUCTION

A hollow metalwood construction creates a more unsupported face to maximize ball speed and distance.



PWR-BRIDGE WEIGHTING

A PWR-BRIDGE weight is suspended on a single post to encourage more body and face flexion for faster ball speed.



IRONS

Unlock your distance potential with an all new hollow construction that creates our longest and most robust iron design yet.









POWERFUL BALL SPEED AND DISTANCE

A larger PWRSHELL insert and a refined PWR-BRIDGE weight create a more unsupported face for extreme flexibility and speed.

TUNED ACOUSTICS AND FEEL

The hollow cavity is filled with soft foam microspheres to deliver exceptional sound and feel.

EXTREME ACCURACY

An A.I. designed H.O.T. Face delivers more efficient speed and spin and produces a larger sweet spot for more looks at birdie.



Free Arccos sensors with purchase

STL, 5-SW, UVP: 1049€ GPH, 5-SW, UVP: 1149€

CLUB	LOFT	LIE ANGLE	OFFSET (MM)	LENGTH	GRAPHITE Swing Weight	STEEL SWING WEIGHT	GRAPHITE SHAFT FLEX	STEEL SHAFT FLEX	RH/LH
4	18.5°	62.00°	5.4	39.25"	D0.5 (S, R), C9.5 (A)	D1	S, R, A	S, R	RH/LH
5	21.0°	62.50°	4.6	38.50"	D0.5 (S, R), C9.5 (A)	D1	S, R, A	S, R	RH/LH
6	24.0°	63.00°	3.9	37.75"	D0.5 (S, R), C9.5 (A)	D1	S, R, A	S, R	RH/LH
7	27.0°	63.50°	3.2	37.25"	D0.5 (S, R), C9.5 (A)	D1	S, R, A	S, R	RH/LH
8	31.5°	64.00°	2.6	36.75"	D0.5 (S, R), C9.5 (A)	D1	S, R, A	S, R	RH/LH
9	36.5°	64.50°	2.0	36.25"	D0.5 (S, R), C9.5 (A)	D1	S, R, A	S, R	RH/LH
PW	42.0°	65.00°	1.5	36.00"	D1.5 (S, R), D0.5 (A)	D1.5	S, R, A	S, R	RH/LH
GW	47.5°	65.00°	1.0	35.75"	D1.5 (S, R), D0.5 (A)	D2	S, R, A	S, R	RH/LH
sw	54.0°	65.00°	1.0	35.50"	D1.5 (S, R), D0.5 (A)	D2	S, R, A	S, R	RH/LH

STOCK SET COMPOSITION	GRIP	SHAFT	COLORS
GPH LITE, 5PWSW, 1149 € GPH REG, 5-PW, 985€ GPH REG, 5PWSW / 6-SW, 1149€ GPH STF, 5-PW, 985€ STL REG, 5-PW, 899€ STL REG, 5PWSW, 1049€	GRIP0195 Lamkin Crossline Black STD 58R (48g)	Graphite: KBS PGI 85 (80g) - Stiff, KBS PGI 75 (70g) - Reg, KBS PGI 65 (60g) - Lite Steel: KBS Tour Lite (105g - 5, R) Graphite is stock in combo sets only; Graphite iron sets available through custom only	• Dark Satin Grey

Our longest iron meets unmatched consistency and accuracy in a ONE Length configuration.









CONSISTENCY OF ONE LENGTH

Utilize one repeatable setup and swing for increased confidence and consistency from every distance.

POWERFUL BALL SPEED AND DISTANCE

A larger PWRSHELL insert and a refined PWR-BRIDGE weight create a more unsupported face for extreme flexibility and speed.

TUNED ACOUSTICS AND FEEL

The hollow cavity is filled with soft foam microspheres to deliver exceptional sound and feel.

EXTREME ACCURACY

An A.I. designed H.O.T. Face delivers more efficient speed and spin and produces a larger sweet spot for more looks at birdie.



Free Arccos sensors with purchase

GPH, 5-PW, UVP: 985€

CLUB	LOFT	LIE ANGLE	OFFSET (MM)	LENGTH	GRAPHITE SWING WEIGHT	STEEL SWING WEIGHT	GRAPHITE SHAFT FLEX	STEEL SHAFT FLEX	RH/LH
4	19.0°	65.00°	6.0	37.25"	D1 (S), D0.5 (R), C9.5 (A)	D1	S, R, A	S, R	RH/LH
5	22.0°	64.50°	5.1	37.25"	D1 (S), D0.5 (R), C9.5 (A)	D1	S, R, A	S, R	RH/LH
6	24.5°	64.00°	4.2	37.25"	D1 (S), D0.5 (R), C9.5 (A)	D1	S, R, A	S, R	RH/LH
7	27.0°	63.50°	3.2	37.25"	D1 (S), D0.5 (R), C9.5 (A)	D1	S, R, A	S, R	RH/LH
8	31.5°	63.00°	2.6	37.25"	D1 (S), D0.5 (R), C9.5 (A)	D1	S, R, A	S, R	RH/LH
9	36.5°	62.50°	2.0	37.25"	D1 (S), D0.5 (R), C9.5 (A)	D1	S, R, A	S, R	RH/LH
PW	42.0°	62.00°	1.5	37.25"	D1 (S), D0.5 (R), C9.5 (A)	D1	S, R, A	S, R	RH/LH
GW	47.5°	61.50°	1.0	37.25"	D1 (S), D0.5 (R), C9.5 (A)	D1	S, R, A	S, R	RH/LH
sw	54.0°	61.50°	0.5	37.25"	D1 (S), D0.5 (R), C9.5 (A)	D1	S, R, A	S, R	RH/LH

STOCK SET COMPOSITION	GRIP	SHAFT	COLORS
GPH REG, MNS 5-PW, 985€ STL REG, 4-PW, 1349€ STL STF, 4-PW, 1349€ STL REG, GW, 195€ STL STF, GW, 195€	GRIP0196 Lamkin Crossline Black STD 58R (48g)	Graphite: KBS PGI 85 (80g) - Stiff, KBS PGI 75 (70g) - Reg, KBS PGI 65 (60g) - Lite	Dark Satin Grey With Blue and Red Accents



Unlock your distance potential with an all new hollow construction that creates our longest and most robust iron design yet.









POWERFUL BALL SPEED AND DISTANCE

A larger PWRSHELL insert and a refined PWR-BRIDGE weight create a more unsupported face for extreme flexibility and speed.

TUNED ACOUSTICS AND FEEL

The hollow cavity is filled with soft foam microspheres to deliver exceptional sound and feel.

EXTREME ACCURACY

An A.I. designed H.O.T. Face delivers more efficient speed and spin and produces a larger sweet spot for more looks at birdie.

GPH, 6-GW, UVP: 1149€ GPH, 6-SW, UVP: 985€

CLUB	LOFT	LIE ANGLE	LENGTH	SHAFT FLEX	SWING WEIGHT	RH/LH
5H	24.0°	59.00°	38.25"	L	C3.5	RH/*LH
6Н	28.0°	59.50°	37.50"	L	C3.5	RH/*LH

CLUB	LOFT	LIE ANGLE	OFFSET (MM)	LENGTH	SHAFT FLEX	SWING WEIGHT	RH/LH
5	21.0°	62.50°	4.6	37.50"	L	C3.5	*RH/*LH
6	24.0°	63.00°	3.9	36.75"	L	C3.5	*RH/*LH
7	27.0°	63.50°	3.2	36.25"	L	C3.5	RH/*LH
8	31.5°	64.00°	2.6	35.75"	L	C3.5	RH/*LH
9	36.5°	64.50°	2	35.25"	L	C4	RH/*LH
PW	42.0°	65.00°	1.5	35.00"	L	C4	RH/*LH
GW	47.5°	65.00°	1	34.75"	L	C4	*RH/*LH
sw	54.0°	65.00°	1	34.50"	L	C4	RH/*LH

*LH custom only

STOCK SET COMPOSITION	GRIP	SHAFT	COLORS
GPH WNS, 6PWSW, 985€ GPH WNS, 6-SW, 1149€ GPH WNS, 7PWSW, 819€ GPH WNS, 6PWSW, 985€	GRIP0197 Lamkin Crossline Black Undersize 60R (45g)	• KBS PGI 55 (50g) - L	Dark Satin Grey With Cool Blue Accents



A 5-step forged construction, a compact tour cavity back shape, and a TPU insert deliver soft feel with excellent feedback that skilled players demand.









ELEGANT SHAPING

A compact address profile inspires precision and workability with a touch of forgiveness provided by the cavity back design.

5-STEP FORGED

Crafted and 5-step forged from 1025 carbon steel for exceptional feel and compact shaping

TPU INSERT FOR ENHACED FEEL

A TPU insert behind the sweet spot creates a satisfying soft feel

ALUMINUM MEDALLION

An aluminum medallion enables better weight distribution for added forgiveness when you need it.



Free Arccos sensors with purchase

4-PW, UVP: 1349€

CLUB	LOFT	LIE ANGLE	OFFSET (MM)	LENGTH	STEEL SWING WEIGHT	STEEL SHAFT FLEX	RH/LH
3	19.0°	60.00°	3.8	39.25"	D2	S, R	*RH/*LH
4	22.0°	60.50°	3.4	38.75"	D2	S, R	RH/*LH
5	25.0°	61.00°	3.1	38.25"	D2	S, R	RH/*LH
6	28.0°	61.50°	2.9	37.75"	D2	S, R	RH/*LH
7	32.0°	62.00°	2.5	37.25"	D2	S, R	RH/*LH
8	36.0°	62.50°	2.3	36.75"	D2	S, R	RH/*LH
9	40.0°	63.00°	2.1	36.25"	D2	S, R	RH/*LH
PW	44.0°	63.50°	1.9	36.00"	D3	S, R	RH/*LH
GW	48.0°	63.50°	1.9	35.75"	D3	S, R	*RH/*LH

STOCK SET COMPOSITION	GRIP	SHAFT	COLORS
STL REG, 4-PW, 1349€ STL STF, 4-PW, 1349€ STL REG, GW, 195€ STL STF, GW, 195€	GRIP0195 Lamkin Crossline Black STD 58R (48g)	• KBS \$-Taper (120g)	• Chrome



Crafted for the blade afficionados, the traditionalists, and those that aspire for nothing but the best ball striking experience possible.









5-STEP FORGED

Crafted and 5-step forged from 1025 carbon steel for exceptional feel and compact shaping

TOUR INSPIRED SHAPING

Using Tour feedback, the design has been refined to deliver sleek muscle back and cavity back shapes that inspires precision and workability.

LOW SET

Available in a combo set that flows from a more forgiving muscle cavity back in the 4-6 iron, to a more workable muscle back in the 7 through Sand Wedge.

4-PW, UVP: 1249€

CLUB	LOFT	LIE ANGLE	OFFSET (MM) MB/CB	LENGTH	STEEL SWING WEIGHT	STEEL SHAFT FLEX	RH/LH
3	21.0°	60.00°	2.3 / 2.5	39.25"	D2	S, R	RH/*LH
4	24.0°	60.50°	2.0 / 2.3	38.75"	D2	S, R	RH/*LH
5	27.0°	61.00°	1.8 / 2.0	38.25"	D2	S, R	RH/*LH
6	30.0°	61.50°	1.5 / 1.8	37.75"	D2	S, R	RH/*LH
7	34.0°	62.00°	1.3 / 1.5	37.25"	D2	S, R	RH/*LH
8	38.0°	62.50°	1.3 / 1.3	36.75"	D2	S, R	RH/*LH
9	42.0°	63.00°	1.3 / 1.3	36.25"	D2	S, R	RH/*LH
PW	46.0°	63.50°	1.3 / 1.3	36.00"	D3	S, R	RH/*LH
GW	50.0°	63.50°	1.3 / 1.3	35.75"	D3	S, R	RH/*LH

STOCK SET COMPOSITION	GRIP	SHAFT	COLORS
4-PW, UVP: 1249€	GRIP0195 Lamkin Crossline Black STD 58R (48g)	KBS \$-Taper (120g)	 Chrome
		S-TAPER 110	



Each iron is crafted using 1025 carbon steel and forged five times to deliver a player-preferred soft feel and a compact shape. A second black colorway features a durable DBM finish, and is available through custom only.









REFIND SHAPING

Experience unrivaled ball-striking through a sleeker and refined shape featuring a thinner topline and reduced offset that inspires precision and playability.

ENHANCED FEEL THROUGH FORGING & FOAM TECH

Each iron is crafted from 1025 carbon steel and precision-forged 5 times to deliver soft, player-preferred feel. A hollow body design is filled with a lightweight foam that enhances feel and feedback.

FORGIVING HOLLOW BODY DESIGN

Dynamic distance is unleashed using a hollow body, thinner PWRSHELL Face, and 20g of tungsten for added stability.

4-PW, UVP: 1249€ Black 4-PW, UVP: 1349€

CLUB	LOFT	LIE ANGLE	OFFSET (MM)	LENGTH	STEEL SWING WEIGHT	STEEL SHAFT FLEX	RH/LH
3	19.0°	60.50°	3.9	39.25"	D2	S, R	*RH/*LH
4	21.0°	61.00°	3.6	38.75"	D2	S, R	RH/*LH
5	23.0°	61.50°	3.3	38.25"	D2	S, R	RH/*LH
6	26.0°	62.00°	3.0	37.75"	D2	S, R	RH/*LH
7	29.5°	62.50°	2.7	37.25"	D2	S, R	RH/*LH
8	34.0°	63.00°	2.4	36.75"	D2	S, R	RH/*LH
9	39.0°	63.50°	2.1	36.25"	D2	S, R	RH/*LH
PW	44.0°	64.00°	1.8	36.00"	D3	S, R	RH/*LH
GW	49.0°	64.00°	1.5	35.75"	D3	S, R	*RH/*LH

STOCK SET COMPOSITION	GRIP	SHAFT	COLORS
4-PW, UVP: 1249€ Black 4-PW, UVP: 1349€	GRIP0195 Lamkin Crossline Black STD 58R (48g)	Steel: KBS \$-Taper Lite (110g) KBS *Graphite sold as custom only	Chrome Black DBM (Custom Only)

The Forged TEC ONE Length Irons deliver enhanced consistency and accuracy for better players.









ONE LENGTH CONFIGURATION

ONE Length delivers improved consistency and accuracy by encouraging one repeatable setup, ball position, and swing for every iron.

REFINED SHAPING

Experience unrivaled ball-striking through a sleeker and refined shape featuring a thinner topline and reduced offset that inspires precision and playability.

ENHANCED FEEL THROUGH FORGING & FOAM TECH

Each iron is crafted from 1025 carbon steel and precision-forged 5 times to deliver soft, player-preferred feel. A hollow body design is filled with a lightweight foam that enhances feel and feedback.

FORGIVING HOLLOW BODY DESIGN

Dynamic distance is unleashed using a hollow body, thinner PWRSHELL Face, and 20g of tungsten for added stability.

Free Arccos sensors with purchase

4-PW, UVP:1249€

CLUB	LOFT	LIE ANGLE	OFFSET (MM) MB/CB	LENGTH	STEEL SWING WEIGHT	STEEL SHAFT FLEX	RH/LH
4	21.0°	64.00°	4.2	37.25"	D2	S, R	RH/LH
5	23.0°	63.50°	3.6	37.25"	D2	S, R	RH/LH
6	26.0°	63.00°	3.1	37.25"	D2	S, R	RH/LH
7	29.5°	62.50°	2.7	37.25"	D2	S, R	RH/LH
8	34.0°	62.00°	2.4	37.25"	D2	S, R	RH/LH
9	39.0°	61.50°	2.1	37.25"	D2	S, R	RH/LH
PW	44.0°	61.00°	1.8	37.25"	D3	S, R	RH/LH
GW	49.0°	61.00°	1.5	37.25"	D3	S, R	RH/LH

STOCK SET COMPOSITION	GRIP	SHAFT	COLORS
Steel Irons: 5-GW, Steel Stiff & Steel Reg	GRIP0195 Lamkin Crossline Black STD 58R (48g)	Steel: KBS \$-Taper Lite (110g) KGS *Graphite sold as custom only	• Chrome



TORGED TEC X TRO

Exhilarating distance and forgiveness is achieved through 65g of tungsten, and a hollow body design, giving you the keys to become the player you've always wanted to be.









PLAYERS LOOKS WITH FORGIVENESS

The Forged TEC X irons occupy a unique category of their own, offering unrivaled forgiveness with players' looks. Sleek shaping meets soft, forged-like feel, and 65g of tungsten for extreme stability.

FOAM INSERT FOR ENHANCED FEEL

A hollow body is filled with lightweight foam to create a softer, forged-like feel on every swing.

FORGIVING HOLLOW BODY DESIGN

distance and forgiveness come to life using a hollow body construction, a thin forged PWRSHELL face, and 65g of tungsten.



Free Arccos sensors with purchase

GPH, 4-PW, UVP: 1399€ STL, 4-PW, UVP: 1249€

CLUB	LOFT	LIE ANGLE	OFFSET (MM)	LENGTH	GRAPHITE SHAFT FLEX	GRAPHITE SWING WEIGHT	STEEL SHAFT FLEX	STEEL SWING WEIGHT	RH/LH
4	19.0°	62.00°	4.2	38.75"	*S, R	D1 (S), D0 (R)	S, R	DO	*RH/*LH
5	21.0°	62.50°	3.8	38.25"	*S, R	D1 (S), D0 (R)	S, R	DO	RH/*LH
6	24.0°	63.00°	3.4	37.75"	*S, R	D1 (S), D0 (R)	S, R	DO	RH/*LH
7	27.0°	63.50°	3.0	37.25"	*S, R	D1 (S), D0 (R)	S, R	DO	RH/*LH
8	31.5°	64.00°	2.6	36.75"	*S, R	D1 (S), D0 (R)	S, R	DO	RH/*LH
9	36.5°	64.50°	2.2	36.25"	*S, R	D1 (S), D0 (R)	S, R	DO	RH/*LH
PW	42.0°	65.00°	1.8	36.00"	*S, R	D1.5 (S), D0.5 (R)	S, R	D1	RH/*LH
GW	48.0°	65.00°	1.5	35.75"	*S, R	D1.5 (S), D0.5 (R)	S, R	D1	RH/*LH

 ${}^*\!LH\,Steel\,Reg\,available\,through\,stock\,/\,Graphite\,Stiff\,available\,through\,custom\,only$

*4i single stick custom only in RH & LH

STOCK SET COMPOSITION	GRIP	SHAFT	COLORS	
GPH, 4-PW, UVP: 1399€ STL, 4-PW, UVP: 1249€	GRIP0195 Lamkin Crossline Black STD 58R (48g)	• Graphite: KBS TGI 85 (Stiff - 80g), TGI 75 (Regular - 70g)	• Chrome	
		Steel: KBS Tour Lite (105g - S, R)		Custom only

A highly versatile utility iron designed for skilled players that desire ultimate precision with a touch of forgiveness.









HOLLOW CONSTRUCTION

A hollow body is filled with a softer and lighter foam for added distance and improved feel $\,$

TUNGSTEN WEIGHTING

A 61g tungsten weight keeps CG low to reduce spin for longer total distance

FORGED PWRSHELL FACE

A forged PWRSHELL Face offers more flexibility than a traditional face insert, creating elastic rebound for faster ball speed and higher launch

H.O.T. FACE TECHNOLOGY

H.O.T. Face Technology uses artificial intelligence to design a variable thickness pattern that delivers more efficient speed and spin across the face

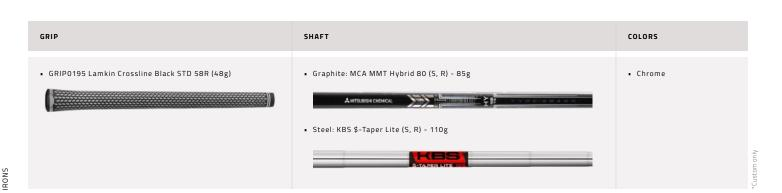


Free Arccos sensors with purchase

GPH, 3i 4i, UVP: 259€ STL, 3i 4i, UVP: 239€

CLUB	LOFT	LIE ANGLE	OFFSET (MM)	GRAPHITE LENGTH	GRAPHITE SHAFT FLEX	GRAPHITE SWING WEIGHT	GRAPHITE RH/LH	STEEL LENGTH	STEEL SHAFT FLEX	STEEL SWING WEIGHT	STEEL RH/LH
2U	17.0°	59.75°	3.2	40.00"	*S, *R	D1	*RH	39.75"	S, R	D1.5	*RH
3U	19.0°	60.25°	3.2	39.50"	*S, *R	D1	RH	39.25"	S, R	D1.5	RH/*LH
4 U	22.0°	60.75°	3.3	39.00"	*S, *R	D1	RH	38.75"	S, R	D1.5	RH/*LH
5U*	25.0°	61.25°	3.3	38.50"	*S, *R	D1	*RH	38.25"	S, R	D1.5	*RH/*LH

3U & 4U stock graphite Stiff & Reg 2U & 5U graphite custom only LH custom only in 3H, 4H, 5H





The ONE Length model delivers enhanced accuracy and consistency to those that desire a workable, yet slightly more forgiving utility iron.









ONE LENGTH CONFIGURATION

ONE Length delivers improved consistency and accuracy by encouraging one repeatable setup, ball position, and swing for every iron.

HOLLOW CONSTRUCTION

A hollow body is filled with a softer and lighter foam for added distance and improved feel

TUNGSTEN WEIGHTING

An 83g tungsten weight keeps CG low to reduce spin for longer total distance

FORGED PWRSHELL FACE

A forged PWRSHELL Face offers more flexibility than a traditional face insert, creating elastic rebound for faster ball speed and higher launch

H.O.T. FACE TECHNOLOGY


H.O.T. Face Technology uses artificial intelligence to design a variable thickness pattern that delivers more efficient speed and spin across the face

GPH, 3i 4i, UVP: 259€ STL, 3i 4i, UVP: 239€

CLUB	LOFT	LIE ANGLE	OFFSET (MM)	GRAPHITE LENGTH	GRAPHITE Shaft flex	GRAPHITE SWING WEIGHT	GRAPHITE RH/LH	STEEL LENGTH	STEEL SHAFT FLEX	STEEL SWING WEIGHT	STEEL RH/LH
3U	19.0°	62.50°	3.2	37.25"	S, R	D1	RH	37.25"	S, R	D2	RH
4U	22.0°	62.50°	2.7	37.25"	S, R	D1	RH	37.25"	S, R	D2	RH
5U*	25.0°	62.50°	3.3	37.25"	*S, *R	D1	*RH	37.25"	S, R	D2	*RH

3U & 4U available in stock graphite reg & stiff 3U & 4U available in stock reg & stiff steel

Free Arccos sensors with purchase



The KING TEC Hybrid features a refined shape, H.O.T. Face Technology, and adjustable weighting and loft to deliver ultimate versatility in a better player hybrid.









H.O.T. FACE TECHNOLOGY

A H.O.T. Face design uses artificial intelligence to create a variable thickness pattern that delivers more efficient speed and spin across the face.

PWRSHELL FACE DESIGN

A forged PWRSHELL face insert delivers more flexibility across a larger area of the face for faster ball speed and higher launch.

LIGHTWEIGHT CARBON CROWN

A carbon crown allows more discretionary weight to be positioned within the clubhead to enhance speed and forgiveness.

ADJUSTABLE WEIGHTING SYSTEM

Two 12g heavy weights can be positioned in the toe, heel and front to fine tune trajectory and spin performance. Heavier 14g and lighter 10g weights are available in custom to allow for +4g and -4g in weight adjustment.

UVP: 319€

CLUB	LOFT & LIE SETTINGS	WEIGHT Adjustability ^{Li}	LENGTH	SHAFT OFFERING / FLEX / SWING WEIGHT	RH/LH
	-1.5° -1° -1°D STD° STD°D +1° +1°D +1.5°				
2 H	15.5° 16.0° 16.0°D 17.0° 17.0°D 18.0° 18.0°D 18.5° (58.50°) (57.80°) (59.20°) (57.20°) (59.80°) (57.80°) (59.20°) (58.50°)	FRONT/BACK/ HEEL 4	41.25"	MCA MMT 80 (S - 85g): D0.5	RH/*LH
зн	17.5° 18.0° 18.0°D 19.0° 19.0°D 20.0° 20.0°D 20.5° (59.00°) (58.30°) (59.70°) (57.70°) (60.30°) (58.30°) (59.70°) (59.00°)	FRONT/BACK/ HEEL 40	40.50"	MCA MMT 80 (X - 88.5g, S - 85g), MMT 70 (R - 73g): D0.5	RH/*LH
4H*	19.5° 20.0° 20.0°D 21.0° 21.0°D 22.0° 22.0°D 22.5° (59.50°) (58.80°) (60.20°) (58.20°) (60.80°) (58.80°) (60.20°) (59.50°)	FRONT/BACK/ HEEL 39	39.75"	MCA MMT 80 (S - 85g), MMT 70 (R - 73g): D0.5	RH/*LH
5H*	22.5° 23.0° 23.0°D 24.0 ° 24.0°D 25.0° 25.0°D 25.5° (60.00°) (59.30°) (60.70°) (58.70°) (61.30°) (59.30°) (60.70°) (60.00°)	FRONT/BACK/ HEEL 3:	39.00"	MCA MMT 70 (R - 73g): D0.5	RH

GRIP	SHAFT	COLORS
GRIP0195 Lamkin Crossline Black STD 58R (48g)	Graphite: MCA MMT Hybrid 80 (X, S), MCA MMT Hybrid 70 (R) AMTRIANSHICKENCAL AMTRIANSHICKENCAL	Turbulence/Black



A new face milling pattern and SNAKEBITE grooves maximize spin control in both dry and wet conditions.









SNAKEBITE GROOVE TECHNOLOGY

An ultra precise CNC milled groove uses to deliver maximum spin.

UPDATED FACE MILLING PATTERN

A new face milling pattern produces 50% more spin in wet conditions than the previous generation wedge.

FULL FACE GROOVES (56, 58, 60)

Full face grooves on the 56, 58, and 60 degree lofts provides maximum spin performance on shots with an open face.

3 GRINDS: VERSATILE, CLASSIC, WIDELOW

The "versatile" grind features toe, heel sharper edges and a larger groove volume and trailing edge relief, the "classic" grind features a progressive sole width from heel to toe, and the "widelow" grind features a wide sole with reduced bounce.

PROGRESSIVE NOTCH DESIGN

A notch design enhances versatility by enabling the leading edge to sit flush with the turf on open shots. The notch is centeraligned on the 48-56 degree lofts and more heelward on the 58-60 degree lofts.

IIVD: 1696

							UVP: 169€
LOFT	BOUNCE	GRIND	LIE ANGLE	LENGTH	SWING WEIGHT	SHAFT FLEX	RH/LH
48.0°	8.0°	VERSATILE	64.00°	35.75"	D2	S	RH
50.0°	8.0°	VERSATILE	64.00°	35.75"	D2	S	RH
52.0°	8.0°	VERSATILE	64.00°	35.75"	D3	S	RH/LH
52.0°	12.0°	CLASSIC*	64.00°	35.75"	D3	S	RH
54.0°	10.0°	VERSATILE	64.00°	35.50"	D4	S	RH
56.0°	7.0°	WIDELOW*	64.00°	35.50"	D4	S	RH
56.0°	10.0°	VERSATILE	64.00°	35.50"	D4	S	RH/LH
56.0°	12.0°	CLASSIC*	64.00°	35.50"	D4	S	RH
58.0°	6.0°	WIDELOW*	64.00°	35.25"	D4	S	RH
58.0°	8.0°	VERSATILE	64.00°	35.25"	D4	S	RH
60.0°	4.0°	WIDELOW*	64.00°	35.25"	D4	S	RH
60.0°	8.0°	VERSATILE	64.00°	35.25"	D4	S	RH/LH
60.0°	11.0°	CLASSIC*	64.00°	35.25"	D4	S	RH

GRIP	SHAFT	COLORS
GRIP0195 Lamkin Crossline Black STD 58R (48g)	Steel: KBS Hi-Rev 2.0 (125g)	Chrome Black QPQ

A ONE Length design improves consistency while delivering the same precise performance you'd expect from a specialty wedge.









ONE LENGTH CONFIGURATION

ONE Length delivers improved consistency and accuracy by encouraging one repeatable setup, ball position, and swing for shot around the green.

SNAKEBITE GROOVE TECHNOLOGY

An ultra precise CNC milled groove uses sharper edges and a larger groove volume to deliver maximum spin.

UPDATED FACE MILLING PATTERN

A new face milling pattern produces 50% more spin in wet conditions than the previous generation wedge.

PROGRESSIVE NOTCH DESIGN

A notch design enhances versatility by enabling the leading edge to sit flush with the turf on open shots. The notch is center-aligned on the 48-56 degree lofts and more heelward on the 58-60 degree lofts.

Free Arccos sensors with purchase

UVP: 169€

LOFT	BOUNCE	GRIND	LIE ANGLE	LENGTH	SWING WEIGHT	SHAFT FLEX	RH/LH
48.0°	8.0°	VERSATILE	61.50°	37.00"	D3.5	S	RH
52.0°	8.0°	VERSATILE	61.50°	37.00"	D3.5	S	RH/LH
54.0°	10.0°	VERSATILE	61.50°	37.00"	D3.5	S	RH
56.0°	10.0°	VERSATILE	61.50°	37.00"	D3.5	S	RH/LH
60.0°	8.0°	VERSATILE	61.50°	37.00"	D3.5	S	RH/LH



A forgiving cavity back design enables you to step up your short game and play every specialty shot with more confidence.









SNAKEBITE GROOVE TECHNOLOGY

An ultra precise CNC milled groove uses sharper edges and a larger groove volume to deliver maximum spin.

HOLLOW DESIGN

An oversized hollow cavity back design provides extreme forgiveness and versatility

TPU INSERT

A TPU insert behind the sweet spot provides a cushiony feel on every swing.

UPDATED FACE MILLING PATTERN

A new face milling pattern produces 50% more spin in wet conditions than the previous generation wedge.

TEARDROP GRIND

A new teardrop shaped grind provides forgiveness and versatility out of every type of turf and bunker

FULL FACE GROOVES

Full face grooves provide consistent spin across the face

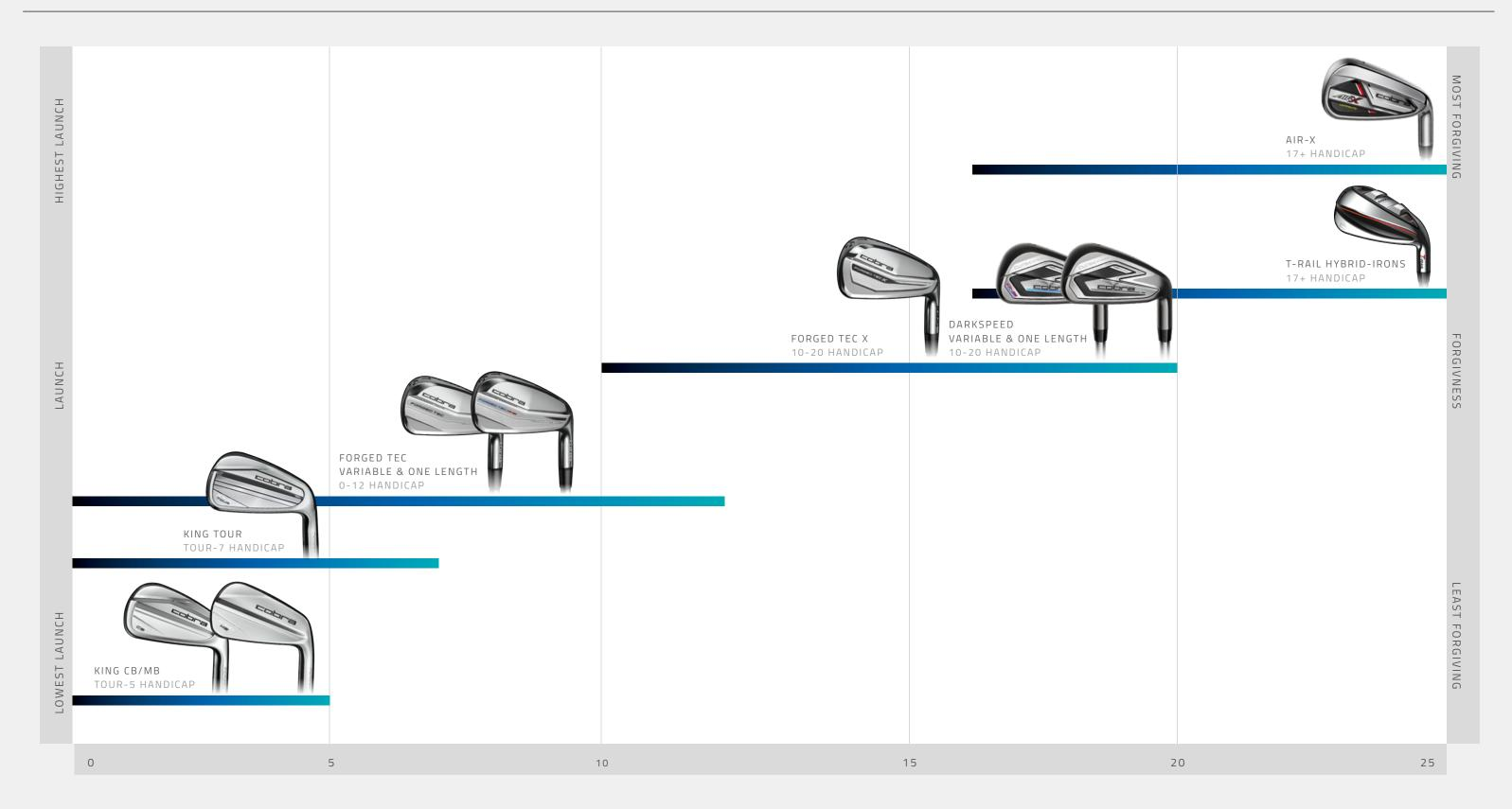
Free Arccos sensors with purchase

UVP: 169€

LOFT	BOUNCE	GRIND	LIE ANGLE	LENGTH	SWING WEIGHT	SHAFT FLEX	RH/LH
52.0°	10.0°	TEARDROP	65.00°	35.75"	D3	S	RH/*LH
56.0°	14.0°	TEARDROP	65.00°	35.50"	D4	S	RH/*LH
60.0°	12.0°	TEARDROP	65.00°	35.25"	D4	S	RH/*LH

GRIP	SHAFT	COLORS
GRIP0196 Lamkin Crossline Black STD 58R (48g) - Red & Blue	Steel: KBS Hi-Rev 2.0 (125g) *Graphite available in custom only	• Chrome

GRIP	SHAFT	COLORS	
GRIP0195 Lamkin Crossline Black STD 58R (48g)	Steel: KBS MAX 85 (102g)	• Chrome	
	MAX		only
	*Graphite available in custom only		stom



HANDICAP RANGE HANDICAP RANGE

39 .



Featuring a lightweight construction, and an all new H.O.T. Face insert, the AIR-X driver is designed to help golfers with smooth tempos generate increased club speed and distance.









LIGHTWEIGHT DESIGN

The combination of a lighter head, shaft, and grip encourages faster club speed.

H.O.T. FACE TECHNOLOGY

An A.I. designed variable thickness pattern increases for giveness across the face. $% \begin{center} \end{center} \begin{center} \end{center}$

DRAW-BIASED WEIGHTING

Weight is concentrated in the heel area to promote a draw-biased ball flight.

OFFSET DESIGN

An offset design provides maximum slice correction for a straighter ball flight.

AVAILABLE IN STRAIGHT NECK

A straight neck offering with no offset is available to those that prefer a traditional setup.

UVP: 379€

LOFTS				LIE ANGLE	WEIGHTING	LENGTH	SWING WEIGHT	SHAFT FLEX	RH/LH
OS*:	9.5° (RH)	10.5° (RH/LH)	11.5° (RH)	61.00°	DRAW WEIGHT	46.00"	D1.5	S, R, A	RH/LH

GRIP	SHAFT	COLORS
GRIP0173 Lamkin EPDM REL Black STD 58R	• COBRA Ultralite 40 (50g)	Matte Black With Red & Yellow Accents
		-



Featuring a lightweight construction, and an all new H.O.T. Face insert, the AIR-X fairway is designed to help golfers with smooth tempos generate increased club speed and distance.









LIGHTWEIGHT DESIGN

The combination of a lighter head, shaft, and grip encourages faster club speed.

H.O.T. FACE TECHNOLOGY

An A.I. designed variable thickness pattern increases forgiveness across the face.

DRAW-BIASED WEIGHTING

Weight is concentrated in the heel area to promote a draw-biased ball flight.

OFFSET DESIGN

An offset design provides maximum slice correction for a straighter ball flight.

UVP: 249€

FAIRWAY	LOFT	WEIGHTING	LIE ANGLE	LENGTH	SWING WEIGHT	SHAFT FLEX	RH/LH
3W	16.0°	DRAW WEIGHTING	58.00°	43.00"	C9	S, R, A	RH/*LH
5 W	19.0°	DRAW WEIGHTING	59.00°	42.50"	C9	S, R, A	RH/*LH
7W	22.0°	DRAW WEIGHTING	60.00°	42.00"	C9	R, A	RH

GRIP	SHAFT	COLORS	
GRIP0173 Lamkin EPDM REL Black STD 58R	• COBRA Ultralite 50 (55g)	Matte Black With Red & Yellow Accents	
	LILTRALITE ====		
			yluc
			*Custom

Featuring a lightweight construction, and an all new H.O.T. Face insert, the AIR-X hybrid is designed to help golfers with smooth tempos generate increased club speed and distance.









LIGHTWEIGHT DESIGN

Using a lighter head, shaft and grip makes the club feel significantly lighter enabling faster clubhead speed without having to swing harder.

H.O.T. FACE TECHNOLOGY

An A.I. designed variable thickness pattern increases for giveness across the face. $% \begin{center} \end{cexpansion} \begin$

HEEL WEIGHTING

We positioned as much weight as possible in the heel of the club to make it easier to turn the club over for a straighter ball flight.

OFFSET DESIGN

An offset hosel helps to eliminate a slice and promotes a straighter ball flight.

UVP: 219€

CLUB	LOFT	LIE ANGLE	LENGTH	SWING WEIGHT	SHAFT FLEX	RH/LH
зн	19.0°	59.00°	40.50"	S, R, A	C7.5	RH/*LH
4H	21.0°	59.50°	39.75"	S, R, A	C7.5	RH/*LH
5H	24.0°	60.00°	39.00"	R, A	C7.5	RH/*LH
*6H LH	27.0°	60.50°	38.50"	R, A	C7.5	RH/*LH
7H	30.0°	61.00°	38.00"	R, A	C7.5	RH

GRIP	SHAFT	COLORS
GRIP0173 Lamkin EPDM REL Black STD 58R	COBRA Ultralite 50 (55g)	 Matte Black With Red & Yellow Accents
	ULTRALITE ===	



Featuring a lightweight construction, and an all new H.O.T. Face insert, the AIR-X irons are designed to help golfers with smooth tempos generate increased club speed and distance.









LIGHTWEIGHT DESIGN

The combination of a lighter head, shaft, and grip encourages faster club speed.

H.O.T. FACE TECHNOLOGY

An A.I. designed variable thickness pattern increases forgiveness across the face.

DRAW-BIASED WEIGHTING

Weight is concentrated in the heel area to promote a draw-biased ball flight. $% \label{eq:ball_promote}$

OFFSET DESIGN

An offset design provides maximum slice correction for a straighter ball flight.

GPH, 5-SW, UVP: 799€ STL, 5-SW, UVP: 699€ Combo Set GPH, UVP: 999€

CLUB	LOFT	LIE ANGLE	OFFSET (MM)	LENGTH	GRAPHITE SWING WEIGHT	STEEL SWING WEIGHT	GRAPHITE SHAFT FLEX	STEEL SHAFT FLEX	RH/LH
4	21.0°	62.50°	7.6	39.25"	C6	DO	S, R, A	S, R	RH/LH
5	24.0°	62.50°	6.7	38.50"	C7	DO	S, R, A	S, R	RH/LH
6	27.0°	62.50°	5.9	37.75"	C7	DO	S, R, A	S, R	RH/LH
7	30.0°	62.50°	5.1	37.25"	C7	DO	S, R, A	S, R	RH/LH
8	34.0°	63.00°	4.4	36.75"	C7	DO	S, R, A	S, R	RH/LH
9	38.5°	63.50°	3.7	36.25"	C7	DO	S, R, A	S, R	RH/LH
PW	43.5°	64.00°	3.1	36.00"	C7	DO	S, R, A	S, R	RH/LH
GW	49.0°	64.00°	2.5	35.75"	C9	D1	S, R, A	S, R	RH/LH
sw	55.0°	64.00°	2.0	35.50"	C9	D1	S, R, A	S, R	RH/LH

STOCK SET COMPOSITION	GRIP	SHAFT	COLORS
GPH REG - LITE, COMBO SET, 4H,5H,6PW, 999€ RH/LH GPH REG - LITE, 5-PWSW, 799€ RH/LH	GRIP0173 Lamkin EPDM REL Black STD 58R	Graphite: COBRA Ultralite 50 (58.5g - S, R, 56g - A) Steel: COBRA Ultralite Steel (111g)	Silver With Black/Red/ Yellow Accents

AIR-X

Featuring a lightweight construction, and an all new H.O.T. Face insert, the AIR-X women's driver is designed to help golfers with smooth tempos generate increased club speed and distance.









LIGHTWEIGHT DESIGN

The combination of a lighter head, shaft, and grip encourages faster club speed.

H.O.T. FACE TECHNOLOGY

An A.I. designed variable thickness pattern increases for giveness across the face. $% \begin{center} \end{center} \begin{center} \end{center}$

DRAW-BIASED WEIGHTING

Weight is concentrated in the heel area to promote a draw-biased ball flight.

OFFSET DESIGN

An offset design provides maximum slice correction for a straighter ball flight.

UVP: 379€

LOFT	LIE ANGLE	WEIGHTING	LENGTH	SHAFT OFFERING	FLEX	SWING WEIGHT	RH/LH
15.0°	61.00°	DRAW WEIGHT	44.75"	COBRA Ultralite 45 (50g)	L	C4	RH/LH

GRIP	SHAFT	COLORS
GRIP0174 Lamkin EPDM REL Black Undersize 60R	COBRA Ultralite 45 (50g) HENOMENS CLEPS	Gloss Black With Cool Blue Accents



Featuring a lightweight construction, and an all new H.O.T. Face insert, the AIR-X women's fairway is designed to help golfers with smooth tempos generate increased club speed and distance.









LIGHTWEIGHT DESIGN

The combination of a lighter head, shaft, and grip encourages faster club speed.

H.O.T. FACE TECHNOLOGY

An A.I. designed variable thickness pattern increases forgiveness across the face.

DRAW-BIASED WEIGHTING

Weight is concentrated in the heel area to promote a draw-biased ball flight.

OFFSET DESIGN

An offset design provides maximum slice correction for a straighter ball flight.

UVP: 249€

FAIRWAY	LOFT	WEIGHTING	LIE ANGLE	LENGTH	SHAFT OFFERING	FLEX	SWING WEIGHT	RH/LH
зw	19.0°	DRAW WEIGHTING	59.00°	42.25"	COBRA Ultralite 45 (50g)	L	С3	RH/*LH
5W	22.0°	DRAW WEIGHTING	60.00°	41.75"	COBRA Ultralite 45 (50g)	L	С3	RH/*LH
7 W	26.0°	DRAW WEIGHTING	61.00°	41.25"	COBRA Ultralite 45 (50g)	L	С3	RH

GRIP	SHAFT	COLORS
GRIP0174 Lamkin EPDM REL Black Undersize 60R	COBRA Ultralite 45 (50g) HS WOMENE CLAPS	Gloss Black With Cool Blue Accents
		.custom only

Featuring a lightweight construction, and an all new H.O.T. Face insert, the AIR-X women's hybrid is designed to help golfers with smooth tempos generate increased club speed and distance.









LIGHTWEIGHT DESIGN

Using a lighter head, shaft and grip makes the club feel significantly lighter enabling faster clubhead speed without having to swing harder.

H.O.T. FACE TECHNOLOGY

An A.I. designed variable thickness pattern increases for giveness across the face. $% \begin{center} \end{center} \begin{center} \end{center}$

HEEL WEIGHTING

We positioned as much weight as possible in the heel of the club to make it easier to turn the club over for a straighter ball flight.

DEESET DESIGN

An offset hosel helps to eliminate a slice and promotes a straighter ball flight.

UVP: 219€

CLUB	LOFT	LIE ANGLE	LENGTH	SHAFT OFFERING	FLEX	SWING WEIGHT	RH/LH
4H	21.0°	59.50°	38.75"	COBRA Ultralite 45 (50g)	L	C2.5	RH/*LH
5H	24.0°	60.00°	38.00"	COBRA Ultralite 45 (50g)	L	C2.5	RH/*LH
6H	27.0°	60.50°	37.50"	COBRA Ultralite 45 (50g)	L	C2.5	RH/*LH
*7H LH	30.0°	61.00°	37.00"	COBRA Ultralite 45 (50g)	L	C2.5	RH

GRIP	SHAFT	COLORS
GRIP0174 Lamkin EPDM REL Black Undersize 60R	COBRA Ultralite 45 (50g) HE WOMEN'S ELLY A HE WO	Gloss Black With Cool Blue Accents
		-



Featuring a lightweight construction, and an all new H.O.T. Face insert, the AIR-X women's irons are designed to help golfers with smooth tempos generate increased club speed and distance.









LIGHTWEIGHT DESIGN

The combination of a lighter head, shaft, and grip encourages faster club speed.

H.O.T. FACE TECHNOLOGY

An A.I. designed variable thickness pattern increases for giveness across the face.

DRAW-BIASED WEIGHTING

Weight is concentrated in the heel area to promote a draw-biased ball flight.

OFFSET DESIGN

An offset design provides maximum slice correction for a straighter ball flight.

GPH, 6-SW, UVP: 699€

							.,
CLUB	LOFT	LIE ANGLE	OFFSET (MM)	GRAPHITE LENGTH	GRAPHITE SWING WEIGHT	GRAPHITE SHAFT FLEX	RH/LH
5	24.0°	62.50°	6.7	37.75"	C2.5	L	RH/LH
6	27.0°	62.50°	5.9	37.00"	C2.5	L	RH/LH
7	30.0°	62.50°	5.1	36.50"	C2.5	L	RH/LH
8	34.0°	63.00°	4.4	36.00"	C2.5	L	RH/LH
9	38.5°	63.50°	3.7	35.50"	C2.5	L	RH/LH
PW	43.5°	64.00°	3.1	35.25"	C2.5	L	RH/LH
GW	49.0°	64.00°	2.5	35.00"	C3.5	L	RH/LH
sw	55.0°	64.00°	2.0	34.75"	C3.5	L	RH/LH

STOCK SET COMPOSITION	GRIP	SHAFT	COLORS	
GPH WNS, COMBO SET, 3H 4H,5H,6H,7PW, 999€ RH/LH GPH WNS, 6-PWSW, 699€ RH/LH	GRIP0174 Lamkin EPDM REL Black Undersize 60R	• COBRA ULTRALITE 45 - L (50g)	Silver With Cool Blue Accents	*Custom only

The T-Rail combo set features a traditional hybrid shape blended with 6 hybrid-irons. The unique setup enables golfers to enjoy immediate improvement in launch, distance and consistency without having to make any adjustments to their swing.









H.O.T. FACE TECHNOLOGY

H.O.T. Face Technology uses artificial intelligence to design a variable thickness pattern that delivers more efficient speed and spin across the face.

HOLLOW CONSTRUCTION

A hollow design through the set gives every club the super power of hybridlike launch and distance.

BAFFLER RAILS

Baffler Rails allow the club to glide effortlessly through any turf condition, making a great shot outcome always possible.

4 HYBRID IN THE SET

A 4-hybrid launches higher and is more forgiving than a 4-iron, making longer approach shots not just easier, but much more consistent.

UVP: 949€

T-RAIL Hybrid	LOFT	LIE ANGLE	GRAPHITE LENGTH	SHAFT OFFERING	FLEX	SWING WEIGHT	RH/LH
4H	20.0°	58.50°	39.75"	COBRA Ultralite 50	S, R, A	C8	RH/LH
5 H	23.0°	59.00°	39.00"	COBRA Ultralite 50	S, R, A	C8	RH/LH
6H	26.0°	59.50°	38.50"	COBRA Ultralite 50	S, R, A	C8	RH/LH

*Hybrids sold in combo set only; 5H & 6H available in a combo set through custom

CLUB	LOFT	LIE ANGLE	OFFSET (MM)	GRAPHITE Length	GRAPHITE SWING WEIGHT	*STEEL SWING WEIGHT	GRAPHITE SHAFT FLEX	*STEEL SHAFT FLEX	RH/LH
4	20.0°	61.00°	4.3	39.25"	C8	D1	R, A	S, R	RH/LH
5	23.0°	61.50°	3.8	38.50"	C8	D1	R, A	S, R	RH/LH
6	26.0°	62.00°	3.4	37.75"	C8	D1	R, A	S, R	RH/LH
7	29.0°	62.50°	3.0	37.25"	C8	D1	R, A	S, R	RH/LH
8	34.0°	63.00°	2.6	36.75"	C8	D1	R, A	S, R	RH/LH
9	39.0°	63.50°	2.2	36.25"	C8	D1	R, A	S, R	RH/LH
PW	44.0°	64.00°	1.8	36.00"	C8	D1	R, A	S, R	RH/LH
GW	50.0°	64.50°	1.4	35.75"	C8	D1	R, A	S, R	RH/LH
sw	56.0°	65.00°	1.0	35.50"	C8	D1	R, A	S, R	RH/LH

*Steel custom only / Graphite Stiff custom only

STOCK SET COMPOSITION	GRIP	SHAFT	COLORS
GPH LITE - REG, 5H6P 5H,6- PW, 949€	GRIP0074 Lamkin Crossline Black STD 58R (50g) LAMKIN	Graphite: COBRA Ultralite 50 (58.5g - S, R, 56g - A) Steel: COBRA Ultralite Steel (115g)	• Silver/Red



The T-Rail combo set features a traditional hybrid shape blended with 6 hybrid-irons. The unique setup enables golfers to enjoy immediate improvement in launch, distance and consistency without having to make any adjustments to their swing.









H.O.T. FACE TECHNOLOGY

H.O.T. Face Technology uses artificial intelligence to design a variable thickness pattern that delivers more efficient speed and spin across the face.

HOLLOW CONSTRUCTION

A hollow design through the set gives every club the super power of hybridlike launch and distance.

BAFFLER RAILS

Baffler Rails allow the club to glide effortlessly through any turf condition, making a great shot outcome always possible.

4 HYBRID IN THE SET

A 4-hybrid launches higher and is more forgiving than a 4-iron, making longer approach shots not just easier, but much more consistent.

UVP: 949€

T-RAIL Hybrid	LOFT	LIE ANGLE	GRAPHITE LENGTH	SHAFT OFFERING	FLEX	SWING WEIGHT	RH/LH
4H	20.0°	58.50°	39.75"	COBRA Ultralite 45	L	C2	RH/LH
5H	23.0°	59.00°	39.00"	COBRA Ultralite 45	L	C2	RH/LH
6Н	26.0°	59.50°	38.50"	COBRA Ultralite 45	L	C2	RH/LH

*Hybrids sold in combo set only; 4H & 6H available in a combo set through custom

CLUB	LOFT	LIE ANGLE	OFFSET (MM)	GRAPHITE LENGTH	GRAPHITE Swing Weight	GRAPHITE Shaft flex	RH/LH
5	23.0°	61.50°	3.8	37.50"	C2	L	RH/*LH
6	26.0°	62.00°	3.4	36.75"	C2	L	RH/*LH
7	29.0°	62.50°	3.0	36.25"	C2	L	RH/*LH
8	34.0°	63.00°	2.6	35.75"	C2	L	RH/*LH
9	39.0°	63.50°	2.2	35.25"	C2	L	RH/*LH
PW	44.0°	64.00°	1.8	35.00"	C2	L	RH/*LH
GW	50.0°	64.50°	1.4	34.75"	C2	L	RH/*LH
sw	56.0°	65.00°	1.0	34.50"	C2	L	RH/*LH

STOCK SET COMPOSITION	GRIP	SHAFT	COLORS	
GPH LITE - REG, 5H6P 5H,6- PW, 949€	GRIP0074 Lamkin Crossline Black STD 58R (50g)	COBRA Ultralite 45 (50g)	Silver PVD/Pink	
	LAMKIN	ME STANKE STANKE		
				*Custom only

COBRA PUTTERS

劉DPRINTED

The COBRA 3D PRINTED line is constructed for those seeking ultimate stability. Featuring high MOI designs that consist of three shapes: oversized blade (GRANDSPORT), oversized fang (SUPERNOVA) and our showcase mallet design (AGERA). Each model is available with select hosel configurations to fit your ideal stroke type. When next level stability is packaged with LA GOLF DESCENDING LOFT TECHNOLOGY, you will get launch consistency from stroke to stroke, with unparalleled end-over-end roll performance in the game.



Vintage

The COBRA VINTAGE family blends classic designs with modern performance. Four classic shapes ranging from a blade (SPORT), an oversize blade (WIDESPORT), fang (NOVA) and oversized mallets (STINGRAY & CUDA). Created from a piece of MIM'd 304SS, brings consistency and accuracy while highlighting milled surfaces for enhanced appeal. Each putter features a new PEBAX insert that gives a soft and responsive feel while delivering unmatched roll performance with LA GOLF DESCENDING LOFT TECHNOLOGY.



LA GOLF DESCENDING LOFT TECHNOLOGY

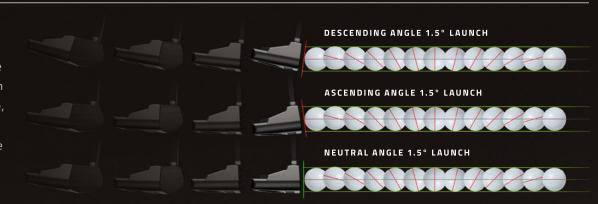
COBRA has licensed LA GOLF's patented DESCENDING LOFT TECHNOLOGY. Features four surface planes (4°,3°,2°,1°) that mitigate the delofting or the addition of loft during head delivery at impact and provides consistent launch from putt-to-putt.



TRUER AND MORE CONSISTENT ROLL

DLT™ is designed to produce a consistent

1.5 degree launch angle regardless of how much shaft lean, attack angle, and whether the ball comes in contact on the higher or lower portion of the face.



The COBRA GRANDSPORT-35 putter is a multi-material 3D printed construction that brings ultimate stability in a blade. Featuring a plumbers neck hosel, designed for players with a moderate arc stroke type. Paired with LA GOLF's Descending Loft Technology that delivers consistent launch and unmatched end-over-end roll performance in the market.





MULTI-MATERIAL CONSTRUCTION

An oversize blade shape combines a 3D printed nylon lattice cartridge-4g, a 304 stainless steel MIM frame-302g and a 3g carbon fiber crown that creates the ultimate design for stability.

3D PRINTED NYLON CARTRIDGE

An intricate 3D printed nylon lattice cartridge optimizes weight savings allowing CG to sit low and forward to optimize energy transfer and

LA GOLF'S DESCENDING LOFT TECHNOLGY

Featuring a 6061-aerospace grade aluminum insert with LA GOLF's proprietary Descending Loft Technology, utilizes 4 descending lofts (4°,3°,2°,1°) to mitigate delofting and the addition of loft through head delivery during impact and provides an optimal launch for unparalleled end-over-end roll performance.

ADJUSTABLE WEIGHTING SYSTEM

Adjustable weighting system gives the player the ability to interchange to a lighter or heavier weight to achieve a personal feel. All putters ship stock with nominal 15g weights and can move +- 5-10g in either direction. Additional weights sold separately. (5g, 10g, 15g, 20, 25g)



Free Arccos sensors with purchase

UVP: 369€

HOSEL TYPE	TOE HANG	CUT LENGTH	HEAD WEIGHT	DESCENDING LOFT	LIE ANGLE	RH/LH
PLUMBER NECK	35°	34.00"	375g	4°, 3°, 2°, 1°	70°	RH
PLUMBER NECK	35°	35.00"	365g	4°, 3°, 2°, 1°	70°	RH/LH

GRIP	SHAFT	COLORS
Super Stroke ZENERGY GT 1.0 (83g)	• KBS CT TOUR 120 (124g)	• Charcoal Grey
Super Strake	KES TO SERVICE OF THE	Customonly

The COBRA GRANDSPORT-Armlock putter is a multi-material 3D printed construction that brings ultimate stability in a blade. Featuring a plumbers neck hosel, designed for players with a moderate arc stroke type and seeking a longer armlock shaft setup. Paired with LA GOLF's Descending Loft Face Technology that delivers consistent launch and unmatched end-over-end roll performance in the market.



cobra

Free Arccos sensors with purchase



* ARMLOCK DESIGN

An armlock setup increases consistency by eliminating any variations in shaft angle through the putting stroke. A longer length and an oversize grip allows the user to rest the grip and shaft against their lead forearm for maximum stability.

MULTI-MATERIAL CONSTRUCTION

An oversize blade shape combines a 3D printed nylon lattice cartridge-4g, a 304 stainless steel MIM frame-302g and a 3g carbon fiber crown that creates the ultimate design for stability.

3D PRINTED NYLON CARTRIDGE

An intricate 3D printed nylon lattice cartridge optimizes weight savings allowing CG to sit low and forward to optimize energy transfer and stability.

LA GOLF'S DESCENDING LOFT TECHNOLGY

Featuring a 6061-aerospace grade aluminum insert with LA GOLF's proprietary Descending Loft Technology, utilizes 4 descending lofts (4°,3°,2°,1°) to mitigate delofting and the addition of loft through head delivery during impact and provides an optimal launch for unparalleled end-over-end roll performance.

ADJUSTABLE WEIGHTING SYSTEM

Adjustable weighting system gives the player the ability to interchange to a lighter or heavier weight to achieve a personal feel. All putters ship stock with nominal 15g weights and can move +- 5-10g in either direction.

Additional weights sold separately. (5g, 10g, 15g, 20, 25g)

HOSEL TYPE	TOE HANG	CUT LENGTH	HEAD WEIGHT	DESCENDING LOFT	LIE ANGLE	RH/LH
PLUMBERS NECK	45°	41.00"	390g	4°. 3°. 2°. 1°	76°	RH

GRIP	SHAFT	COLORS
Super Stroke ZENERGY XL FLATSO 2.0 PLUS (78g)	• KBS CT TOUR 170 (170g)	• Charcoal Grey
Super Stroke	KBS	

UVP: 369€

The COBRA SUPERNOVA is a multi-material 3D printed construction that brings ultimate stability in a fang style putter shape. Featuring a single bend shaft designed for players with a straighter stroke type. Paired with LA GOLF's Descending Loft Face Technology that delivers consistent launch and unmatched end-over-end roll performance in the market.





MULTI-MATERIAL CONSTRUCTION

An oversize fang shape combines a 3D printed nylon lattice cartridge-17g, a 304 stainless steel MIM frame-294g and a 4g carbon fiber crown that creates the ultimate design for stability.

3D PRINTED NYLON CARTRIDGE

An intricate 3D printed nylon lattice cartridge optimizes weight savings allowing CG to sit low and forward to optimize energy transfer and stability.

LA GOLF'S DESCENDING LOFT TECHNOLGY

Featuring a 6061-aerospace grade aluminum insert with LA GOLF's proprietary Descending Loft Technology, utilizes 4 descending lofts (4°,3°,2°,1°) to mitigate delofting and the addition of loft through head delivery during impact and provides an optimal launch for unparalleled end-over-end roll performance.

ADJUSTABLE WEIGHTING SYSTEM

Adjustable weighting system gives the player the ability to interchange to a lighter or heavier weight to achieve a personal feel. All putters ship stock with nominal 15g weights and can move +- 5-10g in either direction.

Additional weights sold separately. (5g, 10g, 15g, 20, 25g)



Free Arccos sensors with purchase

UVP: 369€

HOSEL TYPE	TOE HANG	CUT LENGTH	HEAD WEIGHT	DESCENDING LOFT	LIE ANGLE	RH/LH
SINGLE BEND	0°	34.00"	375g	4°, 3°, 2°, 1°	70°	RH
SINGLE BEND	0°	35.00"	365g	4°, 3°, 2°, 1°	70°	RH/LH

GRIP	SHAFT	COLORS
Super Stroke ZENERGY GT 1.0 (83g)	• KBS CT TOUR 120 (124g)	Charcoal Grey
(SuperStrake)	KBS	



The COBRA AGERA putter is a multi-material 3D printed construction that brings ultimate stability in a flagship oversized mallet design. Featuring a single bend shaft designed for players with a straighter stroke type. Paired with LA GOLF's Descending Loft Face Technology that delivers consistent launch and unmatched end-over-end roll performance in the market.





MULTI-MATERIAL CONSTRUCTION

An oversize mallet shape combines a 3D printed nylon lattice cartridge-17g, a 304 stainless steel MIM frame–283g and a 7g carbon fiber crown that creates the ultimate design for stability.

3D PRINTED NYLON CARTRIDGE

An intricate 3D printed nylon lattice cartridge optimizes weight savings allowing CG to sit low and forward to optimize energy transfer and stability.

LA GOLF'S DESCENDING LOFT TECHNOLGY

Featuring a 6061-aerospace grade aluminum insert with LA GOLF's proprietary Descending Loft Technology, utilizes 4 descending lofts (4°,3°,2°,1°) to mitigate delofting and the addition of loft through head delivery during impact and provides an optimal launch for unparalleled end-over-end roll performance.

ADJUSTABLE WEIGHTING SYSTEM

Adjustable weighting system gives the player the ability to interchange to a lighter or heavier weight to achieve a personal feel. All putters ship stock with nominal 15g weights and can move +- 5-10g in either direction.

Additional weights sold separately. (5g, 10g, 15g, 20, 25g)



Free Arccos sensors with purchase

UVP: 369€

HOSEL TYPE	TOE HANG	CUT LENGTH	HEAD WEIGHT	DESCENDING LOFT	LIE ANGLE	RH/LH
SINGLE BEND	0°	34.00"	375g	4°, 3°, 2°, 1°	70°	RH
SINGLE BEND	0°	35.00"	365g	4°, 3°, 2°, 1°	70°	RH/LH

GRIP	SHAFT	COLORS
Super Stroke ZENERGY GT 1.0 (83g)	• KBS CT TOUR 120 (124g)	• Charcoal Grey
SuperStrake	V(BS)	

The COBRA AGERA-Armlock putter is a multi-material 3D printed construction that brings ultimate stability in a flagship oversized mallet design. Featuring a plumbers neck hosel, designed for players with a moderate arc stroke type and seeking a longer armlock shaft setup. Paired with LA GOLF's Descending Loft Face Technology that delivers consistent launch and unmatched end-over-end roll performance in the market.





ARMLOCK DESIGN

An armlock setup increases consistency by eliminating any variations in shaft angle through the putting stroke. A longer length and an oversize grip allows the user to rest the grip and shaft against their lead forearm for maximum stability.

MULTI-MATERIAL CONSTRUCTION

An oversize mallet shape combines a 3D printed nylon lattice cartridge-17g, a 304 stainless steel MIM frame–283g and a 7g carbon fiber crown that creates the ultimate design for stability.

3D PRINTED NYLON CARTRIDGE

An intricate 3D printed nylon lattice cartridge optimizes weight savings allowing CG to sit low and forward to optimize energy transfer and stability.

LA GOLF's DESCENDING LOFT TECHNOLGY

Featuring a 6061-aerospace grade aluminum insert with LA GOLF's proprietary Descending Loft Technology, utilizes 4 descending lofts (4°,3°,2°,1°) to mitigate delofting and the addition of loft through head delivery during impact and provides an optimal launch for unparalleled end-over-end roll performance.

ADJUSTABLE WEIGHTING SYSTEM

Adjustable weighting system gives the player the ability to interchange to a lighter or heavier weight to achieve a personal feel. All putters ship stock with nominal 15g weights and can move +- 5-10g in either direction.

Additional weights sold separately. (5g, 10g, 15g, 20, 25g)



UVP: 369€

HOSEL TYPE	TOE HANG	CUT LENGTH	HEAD WEIGHT	DESCENDING LOFT	LIE ANGLE	RH/LH
PLUMBERS NECK	25°	41.00"	395g	4°, 3°, 2°, 1°	76°	RH

SHAFT	COLORS
• KBS CT TOUR 170 (170g)	Charcoal Grey
KBS	
	• KBS CT TOUR 170 (170g)



The COBRA AGERA RS putter is a multi-material 3D printed construction that brings ultimate stability in a mallet design. Built on the chassis of the AGERA, but with a 15% smaller footprint, packs unparalleled performance for its size. Featuring a single bend shaft, designed for players with a straighter stroke type. Paired with LA GOLF's Descending Loft Face Technology that delivers consistent launch and unmatched end-over-end roll performance in the market.





MULTI-MATERIAL CONSTRUCTION

15% smaller profile than AGERA, combined with a 3D printed nylon lattice cartridge-13g, a 304 stainless steel MIM frame-293g and a 5g carbon fiber crown that creates the ultimate design for stability.

3D PRINTED NYLON CARTRIDGE

An intricate 3D printed nylon lattice cartridge optimizes weight savings allowing CG to sit low and forward to optimize energy transfer and stability.

LA GOLF's DESCENDING LOFT TECHNOLGY

Featuring a 6061-aerospace grade aluminum insert with LA GOLF's proprietary Descending Loft Technology, utilizes 4 descending lofts (4°,3°,2°,1°) to mitigate delofting and the addition of loft through head delivery during impact and provides an optimal launch for unparalleled end-over-end roll performance.

ADJUSTABLE WEIGHTING SYSTEM

Adjustable weighting system gives the player the ability to interchange to a lighter or heavier weight to achieve a personal feel. All putters ship stock with nominal 15g weights and can move +- 5-10g in either direction.

Additional weights sold separately. (5g, 10g, 15g, 20, 25g)



Free Arccos sensors with purchase

UVP: 369€

HOSEL TYPE	TOE HANG	CUT LENGTH	HEAD WEIGHT	DESCENDING LOFT	LIE ANGLE	RH/LH
SINGLE BEND	0°	34.00"	375g	4°, 3°, 2°, 1°	70°	RH
SINGLE BEND	0°	35.00"	365g	4°, 3°, 2°, 1°	70°	RH/LH

GRIP	SHAFT	COLORS
Super Stroke ZENERGY GT 1.0 (83g)	• KBS CT TOUR 120 (124g)	• Charcoal Grey
(SuperStrake)	HBS	

The COBRA AGERA RS -30 putter is a multi-material 3D printed construction that brings ultimate stability in a mallet design. Built on the chassis of the AGERA, but with a 15% smaller footprint, packs unparalleled performance for its size. Featuring a slant neck hosel, designed for players with a moderate arc stroke type. Paired with LA GOLF's Descending Loft Face Technology that delivers consistent launch and unmatched end-over-end roll performance in the market.





MULTI-MATERIAL CONSTRUCTION

15% smaller profile than AGERA, combined with a 3D printed nylon lattice cartridge-13g, a 304 stainless steel MIM frame-293g and a 5g carbon fiber crown that creates the ultimate design for stability. an oversized mallet shape.

3D PRINTED NYLON CARTRIDGE

An intricate 3D printed nylon lattice cartridge optimizes weight savings allowing CG to sit low and forward to optimize energy transfer and

LA GOLF'S DESCENDING LOFT TECHNOLGY

Featuring a 6061-aerospace grade aluminum insert with LA GOLF's proprietary Descending Loft Technology, utilizes 4 descending lofts (4°,3°,2°,1°) to mitigate delofting and the addition of loft through head delivery during impact and provides an optimal launch for unparalleled end-over-end roll performance.

ADJUSTABLE WEIGHTING SYSTEM

Adjustable weighting system gives the player the ability to interchange to a lighter or heavier weight to achieve a personal feel. All putters ship stock with nominal 15g weights and can move +- 5-10g in either direction. Additional weights sold separately. (5g, 10g, 15g, 20, 25g)



Free Arccos sensors with purchase

UVP: 369€

HOSEL TYPE	TOE HANG	CUT LENGTH	HEAD WEIGHT	DESCENDING LOFT	LIE ANGLE	RH/LH
SLANT NECK	30°	34.00"	375g	4°, 3°, 2°, 1°	70°	RH
SLANT NECK	30°	35.00"	365g	4°, 3°, 2°, 1°	70°	RH

GRIP	SHAFT	COLORS
Super Stroke ZENERGY GT 1.0 (83g)	• KBS CT TOUR 120 (124g)	Charcoal Grey
(SuperStrake)	I (BS	



The COBRA SPORT-40 putter is a timeless design in our VINTAGE series that blends classic shaping with modern performance. Featuring a plumbers neck hosel, designed for players with a moderate arc stroke type. Paired with LA GOLF's Descending Loft Face Technology that delivers consistent launch and unmatched end-over-end roll performance in the market.





CLASSIC BLADE SHAPE

A classic blade shape MIM'd from 304 stainless steel that features a classic single sightline for alignment at address.

SOFT PEBAX INSERT

Pebax is a high-performance thermoplastic elastomer (TPE) that offers an exceptional soft and responsive feel. Featuring LA GOLF's proprietary Descending Loft Technology, utilizes 4 descending lofts (4°,3°,2°,1°) to mitigate delofting and the addition of loft through head delivery during the stroke and provides an optimal launch for unparalleleded end-overend roll performance.

ADJUSTABLE WEIGHTING SYSTEM

Adjustable weighting system gives the player the ability to interchange to a lighter or heavier weight to achieve a personal feel. All putters ship stock with nominal 15g weights and can move +- 5-10g in either direction. Additional weights sold separately. (5g, 10g, 15g, 20, 25g)



Free Arccos sensors with purchase

HOSEL TYPE	TOE HANG	CUT LENGTH	HEAD WEIGHT	DESCENDING LOFT	LIE ANGLE	RH/LH
PLUMBERS NECK	40°	34.00"	360g	4°, 3°, 2°, 1°	70°	RH
PLUMBERS NECK	40°	35.00"	350g	4°, 3°, 2°, 1°	70°	RH/LH

GRIP	SHAFT	COLORS
Super Stroke ZENERGY GT 1.0 (83g)	• KBS CT TOUR 120 (124g)	• Charcoal Grey
(SuperStrake)	KBS	Cust om only.

The COBRA SPORT-60 putter is a timeless design in our VINTAGE series that blends classic shaping with modern performance. Featuring a slant neck hosel, designed for players with a strong arc stroke type. Paired with LA GOLF's Descending Loft Face Technology that delivers consistent launch and unmatched end-over-end roll performance in the market.









CLASSIC BLADE SHAPE

A classic blade shape MIM'd from 304 stainless steel that features a classic single sightline for alignment at address.

SOFT PEBAX INSERT

Pebax is a high-performance thermoplastic elastomer (TPE) that offers an exceptional soft and responsive feel. Featuring LA GOLF's proprietary Descending Loft Technology, utilizes 4 descending lofts (4°,3°,2°,1°) to mitigate delofting and the addition of loft through head delivery during the stroke and provides an optimal launch for unparalleleded end-overend roll performance.

ADJUSTABLE WEIGHTING SYSTEM

Adjustable weighting system gives the player the ability to interchange to a lighter or heavier weight to achieve a personal feel. All putters ship stock with nominal 15g weights and can move +- 5-10g in either direction.

Additional weights sold separately. (5g, 10g, 15g, 20, 25g)



The COBRA WIDESPORT putter blends classic shaping with modern performance in a chunkier blade profile. Featuring a single bend shaft, designed for players with a straighter stroke type. Paired with LA GOLF's Descending Loft Face Technology that delivers consistent launch and unmatched end-over-end roll performance in the market.





CLASSIC BLADE SHAPE

A classic blade shape MIM'd from 304 stainless steel that features a classic single sightline for alignment at address.

SOFT PEBAX INSERT

Pebax is a high-performance thermoplastic elastomer (TPE) that offers an exceptional soft and responsive feel. Featuring LA GOLF's proprietary Descending Loft Technology, utilizes 4 descending lofts (4°,3°,2°,1°) to mitigate delofting and the addition of loft through head delivery during the stroke and provides an optimal launch for unparalleleded end-overend roll performance.

ADJUSTABLE WEIGHTING SYSTEM

Adjustable weighting system gives the player the ability to interchange to a lighter or heavier weight to achieve a personal feel. All putters ship stock with nominal 15g weights and can move +- 5-10g in either direction.

Additional weights sold separately. (5g, 10g, 15g, 20, 25g)



Free Arccos sensors with purchase

UVP: 259€

HOSEL TYPE	TOE HANG	CUT LENGTH	HEAD WEIGHT	DESCENDING LOFT	LIE ANGLE	RH/LH
FLOW NECK	60°	34.00"	360g	4°, 3°, 2°, 1°	70°	RH
FLOW NECK	60°	35.00"	350g	4°, 3°, 2°, 1°	70°	RH

GRIP	SHAFT	COLORS
Super Stroke ZENERGY GT 1.0 (83g)	• KBS CT TOUR 120 (124g)	• Charcoal Grey
(SuperStroke)	KES	



Free Arccos sensors with purchase

HOSEL TYPE	TOE HANG	CUT LENGTH	HEAD WEIGHT	DESCENDING LOFT	LIE ANGLE	RH/LH
SINGLE BEND	0°	34.00"	370g	4°, 3°, 2°, 1°	70°	RH
SINGLE BEND	0°	35.00"	360g	4°, 3°, 2°, 1°	70°	RH

GRIP	SHAFT	COLORS
Super Stroke ZENERGY GT 1.0 (83g)	• KBS CT TOUR 120 (124g)	• Charcoal Grey
SuperStroke	KBS -	Ajuo uo oiki

The COBRA NOVA putter blends classic shaping with modern performance in a fang design. Featuring a single bend shaft, designed for players with a straighter stroke type. Paired with LA GOLF's Descending Loft Face Technology that delivers consistent launch and unmatched end-over-end roll performance in the market.





CLASSIC FANG SHAPE

A fang shape is MIM'd from 304 stainless steel and features a triple sightline that frames up the golf ball for enhanced alignment at address.

SOFT PEBAX INSERT

Pebax is a high-performance thermoplastic elastomer (TPE) that offers an exceptional soft and responsive feel. Featuring LA GOLF's proprietary Descending Loft Technology, utilizes 4 descending lofts (4°,3°,2°,1°) to mitigate delofting and the addition of loft through head delivery during the stroke and provides an optimal launch for unparalleleded end-overend roll performance.

ADJUSTABLE WEIGHTING SYSTEM

Adjustable weighting system gives the player the ability to interchange to a lighter or heavier weight to achieve a personal feel. All putters ship stock with nominal 15g weights and can move +- 5-10g in either direction.

Additional weights sold separately. (5g, 10g, 15g, 20, 25g)



The COBRA NOVA-30 putter blends classic shaping with modern performance in a fang design. Featuring a slant neck hosel, designed for players with a moderate arc stroke type. Paired with LA GOLF's Descending Loft Face Technology that delivers consistent launch and unmatched end-over-end roll performance in the market.





CLASSIC FANG SHAPE

A fang shape is MIM'd from 304 stainless steel and features a triple sightline that frames up the golf ball for enhanced alignment at address.

SOFT PEBAX INSERT

Pebax is a high-performance thermoplastic elastomer (TPE) that offers an exceptional soft and responsive feel. Featuring LA GOLF's proprietary Descending Loft Technology, utilizes 4 descending lofts (4°,3°,2°,1°) to mitigate delofting and the addition of loft through head delivery during the stroke and provides an optimal launch for unparalleleded end-overend roll performance.

ADJUSTABLE WEIGHTING SYSTEM

Adjustable weighting system gives the player the ability to interchange to a lighter or heavier weight to achieve a personal feel. All putters ship stock with nominal 15g weights and can move +- 5-10g in either direction.

Additional weights sold separately. (5g, 10g, 15g, 20, 25g)



Free Arccos sensors with purchase

UVP: 259€

HOSEL TYPE	TOE HANG	CUT LENGTH	HEAD WEIGHT	DESCENDING LOFT	LIE ANGLE	RH/LH
SINGLE BEND	0°	34.00"	360g	4°, 3°, 2°, 1°	70°	RH/LH
SINGLE BEND	0°	35.00"	350g	4°, 3°, 2°, 1°	70°	RH/LH

GRIP	SHAFT	COLORS
Super Stroke ZENERGY GT 1.0 (83g)	• KBS CT TOUR 120 (124g)	• Charcoal Grey
(SuperStroke)	KBS	



Free Arccos sensors with purchase

HOSEL TYPE	TOE HANG	CUT LENGTH	HEAD WEIGHT	DESCENDING LOFT	LIE ANGLE	RH/LH
SLANT NECK	30°	34.00"	360g	4°, 3°, 2°, 1°	70°	RH
SLANT NECK	30°	35.00"	350g	4°, 3°, 2°, 1°	70°	RH

GRIP	SHAFT	COLORS
Super Stroke ZENERGY GT 1.0 (83g)	• KBS CT TOUR 120 (124g)	• Charcoal Grey
SuperStrake	V(BS)	

The COBRA STINGRAY putter blends classic shaping with modern performance in a oversized mallet design. Featuring a single bend shaft, designed for players with a straighter stroke type. Paired with LA GOLF's Descending Loft Face Technology that delivers consistent launch and unmatched end-over-end roll performance in the market.





CLASSIC OVERSIZE MALLET SHAPE

An oversized mallet shape is MIM'd from 304 stainless steel and features a single long sightline for improved alignment at address.

SOFT PEBAX INSERT

Pebax is a high-performance thermoplastic elastomer (TPE) that offers an exceptional soft and responsive feel. Featuring LA GOLF's proprietary Descending Loft Technology, utilizes 4 descending lofts (4°,3°,2°,1°) to mitigate delofting and the addition of loft through head delivery during the stroke and provides an optimal launch for unparalleleded end-overend roll performance.

ADJUSTABLE WEIGHTING SYSTEM

Adjustable weighting system gives the player the ability to interchange to a lighter or heavier weight to achieve a personal feel. All putters ship stock with nominal 15g weights and can move +- 5-10g in either direction.

Additional weights sold separately. (5g, 10g, 15g, 20, 25g)



Free Arccos sensors with purchase

UVP: 259€

HOSEL TYPE	TOE HANG	CUT LENGTH	HEAD WEIGHT	DESCENDING LOFT	LIE ANGLE	RH/LH
SINGLE BEND	0°	34.00"	355g	4°, 3°, 2°, 1°	70°	RH
SINGLE BEND	0°	35.00"	350g	4°, 3°, 2°, 1°	70°	RH/LH

GRIP	SHAFT	COLORS
		COLONS
Super Stroke ZENERGY GT 1.0 (83g)	• KBS CT TOUR 120 (124g)	 Charcoal Grey
(SuperStroke)	KES des	
		2



The COBRA STINGRAY -30 putter blends classic shaping with modern performance in a oversized mallet design. Featuring a slant neck hosel, designed for players with a moderate arc stroke type. Paired with LA GOLF's Descending Loft Face Technology that delivers consistent launch and unmatched end-over-end roll performance in the market.





CLASSIC OVERSIZE MALLET SHAPE

An oversized mallet shape is MIM'd from 304 stainless steel and features a single long sightline for improved alignment at address.

SOFT PEBAX INSERT

Pebax is a high-performance thermoplastic elastomer (TPE) that offers an exceptional soft and responsive feel. Featuring LA GOLF's proprietary Descending Loft Technology, utilizes 4 descending lofts (4°,3°,2°,1°) to mitigate delofting and the addition of loft through head delivery during the stroke and provides an optimal launch for unparalleleded end-overend roll performance.

ADJUSTABLE WEIGHTING SYSTEM

Adjustable weighting system gives the player the ability to interchange to a lighter or heavier weight to achieve a personal feel. All putters ship stock with nominal 15g weights and can move +- 5-10g in either direction.

Additional weights sold separately. (5g, 10g, 15g, 20, 25g)



Free Arccos sensors with purchase

HOSEL TYPE	TOE HANG	CUT LENGTH	HEAD WEIGHT	DESCENDING LOFT	LIE ANGLE	RH/LH
SLANT NECK	30°	34.00"	355g	4°, 3°, 2°, 1°	70°	RH
SLANT NECK	30°	35.00"	350g	4°, 3°, 2°, 1°	70°	RH

GRIP	SHAFT	COLORS
Super Stroke ZENERGY GT 1.0 (83g)	• KBS CT TOUR 120 (124g)	• Charcoal Grey
SuperStroke	KES	1100000

The COBRA CUDA putter blends classic shaping with modern performance in a hollow shell mallet design. Featuring a single bend shaft, designed for players with a straighter stroke type. Paired with LA GOLF's Descending Loft Face Technology that delivers consistent launch and unmatched end-over-end roll performance in the market.





CLASSIC OVERSIZE MALLET SHAPE

A hollow mallet shape MIM'd from 304 stainless steel and features a triple sightline that frames up the golf ball for enhanced alignment at address.

SOFT PEBAX INSERT

Pebax is a high-performance thermoplastic elastomer (TPE) that offers an exceptional soft and responsive feel. Featuring LA GOLF's proprietary Descending Loft Technology, utilizes 4 descending lofts (4°,3°,2°,1°) to mitigate delofting and the addition of loft through head delivery during the stroke and provides an optimal launch for unparalleleded end-overend roll performance.

ADJUSTABLE WEIGHTING SYSTEM

Adjustable weighting system gives the player the ability to interchange to a lighter or heavier weight to achieve a personal feel. All putters ship stock with nominal 15g weights and can move +- 5-10g in either direction. Additional weights sold separately. (5g, 10g, 15g, 20, 25g)



Free Arccos sensors with purchase


UVP: 259€

HOSEL TYPE	TOE HANG	CUT LENGTH	HEAD WEIGHT	DESCENDING LOFT	LIE ANGLE	RH/LH
SINGLE BEND	0°	34.00"	375g	4°, 3°, 2°, 1°	70°	RH
SINGLE BEND	0°	35.00"	365g	4°, 3°, 2°, 1°	70°	RH/LH

GRIP	SHAFT	COLORS
Super Stroke ZENERGY GT 1.0 (83g)	• KBS CT TOUR 120 (124g)	 Charcoal Grey
SuperStroke	RES .	
		nieton Alon on by
		to



CUDA









PLAY SMARTER WITH ARCCOS CADDIE

Experience automatic shot tracking Powered by Arccos Golf*. The A.I. platform features Arccos Caddie Rangefinder, Smart Distances, Strokes Gained Analytics, and Caddie Advice to help all golfers make smarter decisions, improve faster and shoot lower scores. With the purchase of any COBRA club, you are eligible for free Arccos Smart Sensors to equip your set and a free trial of the award-winning Arccos Caddie app.

ARCCOS CADDIE APP FEATURES

Arccos Caddie leverages data such as personal shot history, wind speed and direction, and elevation changes, and more to help players make smarter decisions on course and perform their best.




Automatic Shot Tracking Smart Distance

A.I. Caddie Advice Strokes Gained Analytics Arccos Rangefinder









MEN'S SET

The Cobra FLY-XL complete set includes a full bag of lightweight and forgiving clubs that deliver easy launch and distance.





DRIVER

A titanium driver (10.5* in reg, and 11.5* in lite flex) has an oversized shape and heel-biased weighting for longer straighter drives.

FAIRWAY

A 3-wood and 5-wood feature a shallow profile and heel biased weighting for accuracy and distance off the tee and from the fairway.

HYBRIDS

A 4 and 5 hybrid create perfect gapping between the fairways and irons for longer approach shots into greens.

IRONS

The irons (6-PW, SW) have a traditional cavity back design and perimeter weighting for effortless launch and distance.

LADE PUTTER

A premium blade putter design features a machined face for exceptional feel and control on long and short putts.

PREMIUM CART BAG

To tie the set together, a premium bag features a 14-way top, a velour valuables pocket, and 7 zippered compartments.

Black/Blue

UVP: 899€

CLUB	LOFT	LIE ANGLE	GRAPHITE LENGTH	STEEL LENGTH	GRAPHITE SWING WEIGHT	STEEL SWING WEIGHT	GRAPHITE FLEX	STEEL FLEX	RH/LH
DRIVER	10.5° (Reg), 11.5° (Lite)	58.50°	45.50"	-	D2	-	R/LITE	-	RH/LH
зw	14.5°	58.00°	43.50"	-	D1	-	R/LITE	-	RH/LH
5W	18.5°	59.00°	43.00"	-	D1		R/LITE	-	RH/LH
4H	20.5°	59.00°	39.50"	-	DO	-	R/LITE	-	RH/LH
5H	23.5°	59.50°	38.75"	-	DO	-	R/LITE	-	RH/LH
6	26.0°	62.00°	37.75"	37.75"	C9	D2	R/LITE	R	RH/LH
7	30.0°	62.50°	37.25"	37.25"	C9	D2	R/LITE	R	RH/LH
8	35.0°	63.00°	36.75"	36.75"	C9	D2	R/LITE	R	RH/LH
9	40.0°	63.50°	36.25"	36.25"	C9	D2	R/LITE	R	RH/LH
PW	45.0°	64.00°	36.00"	36.00"	DO	D3	R/LITE	R	RH/LH
sw	55.0°	64.00°	35.50"	35.50"	D1	D3	R/LITE	R	RH/LH
BLADE PUTTER	3.0°	70.00°	34.25"	34.25"	_	-	R/LITE	R	RH/LH

STOCK SET COMPOSITION	GRIP	SHAFT	COLOR
GPH REG, 10.5D,5F,5H,6- PW,SW,PT,BG,CLR BX, 899€ GPH REG, 10.5D,5F,5H,6- PW,SW,PT,BG, 899€ GPH REG, 10.5D,5F,5H,6- PW,SW,PT,STND BG, 899€ GPH REG, 10.5D+,5F+,5H+,6-PW+ ZUP,SW+ ZUP,PT,BG, 899€ STL REG, 10.5D,5F,5H,6- PW,SW,PT,BG,CLR BX, 899€	Lamkin Crossline Black STD 58R (50g) CAMKIN	Cobra FLY-XL Steel (111g) Cobra FLY-XL Steel (111g)	• Black/Blue

WOMEN'S SET

The Cobra FLY-XL women's complete set includes a full bag of lightweight and forgiving clubs that deliver easy launch and distance.



ilver/Plum

DRIVER FAIRWAY HYBRID IRON PUTTER









DRIVER

A titanium driver (12.5*) has an oversized shape and heel-biased weighting for longer straighter drives.

FAIRWAY

A 3-wood, 5-wood and 7-wood feature a shallow profile and heel biased weighting for accuracy and distance off the tee and from the fairway.

HYBRIDS

A 5 hybrid creates perfect gapping between the fairways and irons for longer approach shots into greens.

RONS

The irons (6-PW, SW) have a traditional cavity back design and perimeter weighting for effortless launch and distance.

MALLET PUTTE

A premium mallet putter design features a machined face for exceptional feel and control on long and short putts.

PREMIUM CART BAG

To tie the set together, a premium bag features a 14-way top, a velour valuables pocket, and 7 zippered compartments.

UVP: 899€

CLUB	LOFT	LIE ANGLE	GRAPHITE LENGTH (STD/*PETITE)	GRAPHITE SWING WEIGHT (STD/*PETITE)	GRAPHITE FLEX	RH/LH
DRIVER	12.5°	58.50°	44.50"	C7	LADIES	RH
3W	18.5°	59.00°	42.25"	C7	LADIES	RH
5W	21.5°	59.50°	41.75"	C7	LADIES	RH
7W	24.5°	60.00°	41.25"	C7	LADIES	RH
5H	23.5°	59.50°	37.75"	C5.5	LADIES	RH
6	26.0°	62.00°	36.75"	C3.5	LADIES	RH
7	30.0°	62.50°	36.25"	C3.5	LADIES	RH
8	35.0°	63.00°	35.75"	C3.5	LADIES	RH
9	40.0°	63.50°	35.25"	C3.5	LADIES	RH
PW	45.0°	64.00°	35.00"	C4.5	LADIES	RH
SW	55.0°	64.00°	34.50"	C4.5	LADIES	RH
MALLET	3.0°	70.00°	33.25"	-	LADIES	RH

STOCK SET COMPOSITION	GRIP	SHAFT	COLOR	
GPH WNS, 12.5D,5F,5H,6- PW,5W,PT,BG,CLR BX, 899€ GPH WNS, 12.5D,5F,5H,6- PW,5W,PT,BG, 899€	Lamkin Crossline Black STD 58R (50g) LAMKIN	Cobra Fly-XL Graphite (63g uncut)	 Black/Olive Silver/Plum 	·Custom only



JUNIOR TEEN SET

The ideal beginner set for the ambitious young golfer, the KING JR complete set features a full bag of extremely forgiving clubs designed to deliver perfected gapping and consistency for the 7-12 year old player.



6+1 (7-9) & 7+1 (10-12)

AGESS: 7-9 & 10-12

HEIGHT: 42"-46" (117cm-132cm); 53"+ (133cm).

JUNIOR SPECIFIC SHAFT & GRIP

A smaller grip diameter and a lightweight shaft are engineered to create enhanced comfort for clubs that are easier to swing and more consistent.

EASY-UP DISTANCE AND FORGIVENESS

Greater lofted woods and irons promote easy launch and improved distance gapping through the set.




Junior Stand Bag

912811 33, Age 13-15 UVP: 549€ 912812 32, Age 10-12 UVP: 499€ 912813 31, Age 7-9 UVP: 399€

AGES 13 - 15	LOFT SETTINGS	LIE ANGLE	SHAFT LENGTH	SHAFT FLEX	RH/LH
DRIVER	13.00°	58.50°	42.00"	JUNIOR	RH
FAIRWAY	18.50°	59.00°	40.50"	JUNIOR	RH
HYBRID	23.50°	59.50°	37.50"	JUNIOR	RH
6	26.75°	62.00°	36.50"	JUNIOR	RH
7	30.5°	62.50°	36.00"	JUNIOR	RH
8	32.25°	63.00°	35.50"	JUNIOR	RH
9	40.00°	63.50°	35.00"	JUNIOR	RH
PW	45.00°	64.00°	34.50"	JUNIOR	RH
sw	55.00°	64.00°	34.00"	JUNIOR	RH
PUTTER	3.0°	70.00°	33.00"	JUNIOR	RH

HEAD MATERIAL	GRIP	SHAFT	COLOR
Driver: Titanium FWY/HYB: 17-4 stainless steel Irons: 431 stainless steel	• COBRA Junior - Black	COBRA Junior Shaft Jr- Jr- Jr- Jr- Jr- Jr- Jr- Jr	• Black/Orange







Puma Black

UVP € 499,00

STYLE	WEIGHT	MATERIAL	POCKETS
909700	6 lbs	Shell: 100% Polyurethane Lining: 100% Polyester	6

- Cobra x Vessel Collaboration
- Tour Validated Stand Bag Offers Premium Versatility and Performance
- 4-way Top with Full Length Club Dividers

COBRA TOUR STAND BAG 24'

- Oversized Apparel Pocket
- Fleece Lined Valuables Pocket w/ Lockable Feature
- Insulated Beverage Pocket
- Lightweight Carbon Fiber Stand Legs
- Single Strap



COBRA TOUR STAFF BAG 24'

UVP € 699,00

STYLE	WEIGHT	MATERIAL	POCKETS
909699	11 lbs	Shell: 100% Polyurethane Lining: 100% Polyester	11

- Cobra® x Vessel Collaboration
- Tour Validated Staff Bag Offers Premium Storage and Performance
- 6-way Top with Full Length Club Dividers
- Dual Oversized Apparel Pockets
- Fleece Lined Valuables Pocket
- Insulated Beverage Pocket





III TO ALICUT DOO CADT DAC

UV	n.	2		0	0	E 4	_
UV	Р:	_	2	3	. 3	3	E

ULTRALIGHT	PRO STAND E	BAG	UVP: 239,95€	ULTRALIGHT	PRO CART BA	A G	UVP: 259,9	5
STYLE	WEIGHT	MATERIAL	POCKETS	STYLE	WEIGHT	MATERIAL	POCKETS	
909526	4lbs	100% Polyester	7	909528	5.8lbs	100% Polyester	11	

- A true lightweight carry bag. Gives golfers exactly what they need, in a comfortable,
- Lightweight Designed for golfers who like to walk. Super easy to carry at only 4lbs.
- Storage with a Purpose 7 pockets thoughtfully designed to carry everything a golfer needs and that's it. No more, no less.
- Magnetic Range finder slip pocket.
- New Stable Leg Design An updated leg design provides a streamlined aesthetic and lower CG yields a more stable bag.
- New Easy Flex Base Better ground contact for even more stability.



0111111111					
POCKETS					
POCKETS					

- Maximum Storage and easy access to ensure all on-course essentials are on-hand to get the most out of every round
- Maximum Storage 11 different pockets, including dual oversized apparel pockets.
- Magnetic Range Finder Pocket Easy access to your rangefinder with the magnetic
- 14-Way Top including 3 full-length dividers for easy access to your clubs.
- Insulated Pocket Keep up to nine cans of your favorite beverage cold.
- Pass-Thru Built in pass-thru to attach to a cart without restricting pocket access.



ULTRALIGHT SUNDAY BAG

UVP € 159,95

STYLE	WEIGHT	MATERIAL	POCKETS
909311	3.8 lbs	100% Polyester	5

- 3-way top with individually lined club dividers and top grab handle
- Oversized apparel pocket
- Mesh beverage pocket

ULTRADRY PRO STAND BAG

STYLE

909479

WEIGHT

4.5 lbs

Lightweight – Easy to carry at only 4.5lbs.

making walking 18 holes easier than ever.

and lower CG yields a more stable bag.

Number of Pockets: 5

5-Way top

Customizable ball pocket



ULTRALIGHT	PRO	CRESTING	STANDE	3AG	UVP € 239,95

STYLE	WEIGHT	MATERIAL	POCKETS
909569	4lbs	100% Polyester	7

- Lightweight designed for golfers who like to walk. Super easy to carry at only 4 lbs.
- Storage with a purpose 7 pockets throughtfully desgined to carry everything a golfer needs and that's it. No more, no less,
- New Stable Leg Design An updated leg design provides a streamlined aesthetic and lower CG yields a more stable bag.
- New Easy Flex Base Better ground contact for even more stability.



• Waterproof – Seam sealed zippered pockets to protect your belongings from the

• New Swivel Strap – The new shoulder clip allows the bag to swivel as you move,

• New Stable Leg Design – An updated leg design provides a streamlined aesthetic

New Easy Flex Base – Better ground contact for even more stability.

MATERIAL

100% Polyester



POCKETS

UVP € 319,95 ULTRADRY PRO CART BAG

UVP	€ 3	869,9	5

STYLE	WEIGHT	MATERIAL	POCKETS
909480	5.3 lbs	100% Polyester	7

- Waterproof Seam sealed zippered pockets to protect your belongings from the
- 14-Way Top Full length putter divider for easier access to the flatstick.
- Lightweight Easy to carry at only 5lbs.
- Dual Apparel Pockets Two oversized apparel pockets for increased storage.
- Pass-Thru Built in pass-thru to attach to a cart without restricting pocket access.
- Number of Pockets: 7













TOUR CROWN 110 CAP

UVP: 34,95€

COBRA CROWN TRUCKER CAP

UVP: 34,95€

STYLE	SIZE	MATERIAL	
909491	OSFA	Shell: 95% Polyester 5% Elastane Front Lining: 100% Polyester Lower Shell Outer Surface: 100% Polyester	

- Perfect Fit Years of research brings to life the most comfortable hat we've
- 110% Comfort Flexfit 110 sweatband wicks moisture away and provides all the
- Technical Materials New technical performance material that's lightweight and
- One Size Fits All The classic snapback closure allows you to adjust your desired size.
- 3D angular silicon branding execution

STYLE	SIZE	MATERIAL
909593	OSFA	Front Panel: 96% Polyester 4% Elastane Side/Back Panel: 100% Polyester Front Lining: 100% Polyester Upper Shell Outer Surface: 96% Polyester 4% Elastine Lower Shell Outer Surface: 100% Polyester

- 110% Comfort Flexfit 110 sweatband wicks moisture away and provides all the comfort you need on and off the course.
- One Size Fits All The classic snapback closure allows you to adjust your desired size.









WOMEN'S WOMENS

IIVE STORE VOLITIL CROWN CAR

STORMGRIP RAIN GLOVE PAIR

CROWN ADJUSTABLE CAP UVP: 29,95€			COBRACE	ROWN	VISOR UVP: 27,95 €	YOUTH CH	ROWN	CAP UVP: 27,95€		
	STYLE	SIZE	мат	ERIAL	STYLE	SIZE	MATERIAL	STYLE	SIZE	MATERIAL
	909499	OSFA	Front Lining: 80% P	% Polyester olyester 20% Cotton 00% Polyester	909595	OSFA	Shell: 96% Polyester, 4% Elastane Front Lining: 100% Polyester Lower Shell Outer Surface: 100% Polyester	909494	OSFA	Shell: 95% Polyester 5% Elastane Front Lining: 100% Polyester Lower Shell Outer Surface: 95% Polyester 5% Elastane
 Pre curve, adjustable cap Moisture wicking performance sweatband Side and back panel ventilation Hair friendly velcro Silicone Crown C logo 			 Moisture v 	vicking perf	e visor with velcro closure formance sweatband own C' branding	comfortab 110% Comi away and j the course Technical n material th One Size F you to adju	le hat we'v fort – Flexf provides all . Materials – nat's lightw its All – The ust your des	research brings to life the most e ever made. iit 110 sweatband wicks moisture the comfort you need on and off New technical performance reight and moisture wicking. e classic snapback closure allows sired size.		



Bright White

MATERIAL

Backhand: 100% Leather

Gusset: 100% Leather Wrist Strap: 100% Polyurethane



Bright White



Bright White

PUR TOUR GLOVE

SIZE

S. M. ML.

PURFIT Tech – Form-fitted construction and

contoured wristband for ultimate comfort.

Moisture Control – Strategically placed micro-

woven labels provide an upgraded look.

sweatband wicks moisture away.

■ Feel - Premium AAA Cabretta Leather (the highest

perforations provide breathability while the wrist

· Premium Details - Debossed snake logo and hidden

STYLE

RH: 909459

grade).

UVP: 24,95€ PUR TECH GLOVE STYLE

RH: 909462

UVP: 19,95€

MATERIAL Palm: 100% Leather,

S, M, ML, Backhand: 90% Leather/10% Polyester
L, XL Gusset: 100% Polyester
Wrist Strap: 100% Polyurethane

MICROGRIP FLEX GLOVE UVP: 14,95€

STYLE	SIZE	MATERIAL
LH: 909464 RH: 909465 CLH: 909466	S, M, ML, L, XL	Palm: 80% Polyurethane/20% Leather Backhand: 90% Polyurethane/10% Polyester Gusset: 100% Polyester

- PURFIT Tech 4-way stretch mesh and contoured wristband provides a comfortable fit.
- Feel Premium Cabretta Leather for a soft feel.

SIZE

- Breathability Strategically placed micro-perforations and a knit insert yield extreme breathability and moisture control.
- Premium Details Embossed logos and premium trims provide an upgraded look.
- Durability Sheep leather palm and thumb inserts provide exceptional feel while also allowing for a longer lasting golf glove.
- Breathability Strategically placed micro-perforations and lycra-mesh insert yield extreme breathability and moisture control.
- Fit Lightweight mesh and form-fitted wristband provide exceptional comfort.





STORMGRIP UVP: 29,95€ WINTER GLOVE PAIR



WINTER MITTS UVP: 29,95€

STYLE SIZE

UVP: 29,95€ MATERIAL

909467 S, M, ML, Backhand: 50% Nylon, 50% Polyester 909469 S, M, ML, Wrist Strap: 100% Silicone S, M, ML	STYLE	SIZE	MATERIAL	STYLE	SIZE
	909467		Backhand: 50% Nylon, 50% Polyester	909469	S, M, ML, L, XL

- Superior Grip: StormGrip Suede provides maximum grip in wet conditions.
- Dry Performance: Our proprietary moisture membrane keeps your hands dry even in the harshest conditions.
- · Lightweight mesh and form-fitted wristband provide exceptional comfort.

909469	S, M, ML, L, XL	Palm: 100% Polyester Backhand: 100% Polyester

MATERIAL

- PURFIT Tech 4-way stretch mesh and contoured wristband provides a comfortable fit.
- Feel Premium Cabretta Leather for a soft feel.
- Breathability Strategically placed micro-perforations and a knit insert yield extreme breathability and mnisture control
- Premium Details Embossed logos and premium trims provide an upgraded look.

|--|

- Foldable A hidden pouch on the left glove allows you to fold the gloves and pack for safe keeping.
- Insulation Warm fleece lines the back of the glove to provide ultimate comfort and warmth.
- OSFA One Size Fits All



01 Bright White



01 Bright White

WOMEN'S PUR TOUR GLOVE LH

UVP: 24,95€ V

WOMEN'S PUR TECH GLOVE LH

UVP: 19,95€

STYLE	SIZE	MATERIAL
909500	S, M, ML, L, XL	Palm: 100% Leather Backhand: 100% Leather Gusset: 100% Leather Wrist Strap: 100% Polyurethane

- PURFIT Tech Form-fitted construction and contoured wristband for ultimate comfort.
- Feel Premium AAA Cabretta Leather (the highest grade).
- Moisture Control Strategically placed micro-perforations provide breathability while the wrist sweatband wicks moisture away.
- Premium Details Debossed snake logo and hidden woven labels provide an upgraded look.

STYLE	SIZE	MATERIAL
909470	S, M, L	Palm: 100% Leather Backhand: 80% Leather/20% Polyester Gusset: 100% Polyester Wrist Strap: 100% Polyurethane

- PURFIT Tech 4-way stretch mesh and contoured wristband provides a comfortable fit.
- Feel Premium Cabretta Leather for a soft feel.
- Breathability Strategically placed micro-perforations and a knit insert yield extreme breathability and moisture control.
- Premium Details Embossed logos and premium trims provide an upgraded look.



YOUTH MICROGRIP FLEX GLOVE LH

UVP: 14,95€

STYLE	SIZE	MATERIAL
909474	S, M, L	Palm: 100% Polyurethane Backhand: 90% Polyurethane/10% Polyester Gusset: 100% Polyester Wrist Strap : 100% Silicone

- Durability Sheep leather palm and thumb inserts provide exceptional feel while also allowing for a longer lasting golf glove.
- Breathability Strategically placed micro-perforations and lycra-mesh insert yield extreme breathability and moisture control.
- Fit Lightweight mesh and form-fitted wristband provide exceptional comfort.



cobra

CROWN ROLLING CLUB BAG

UVP: 199,95€

STYLE	SIZE	MATERIAL
909398	17" x 10.5" x 52"	Shell: 100% Polyester Lining: 100% Polyester

- Large main compartment with two-way zip up
- External pockets for extra storage
- Multiple top and front grab/carry handles
- ID Card holder
- Top and side carry handle
- Durable heather material with Crown C branding
- Oversize wheels for easy transition when traveling



COBRA MICROFIBER TOUR GOLF TOWEL

UVP: 34,95€

STYLE	SIZE	MATERIAL
909599	OSFA	80% Polyester, 20% Polyamide

- Super absorbant microfiber based tour performance towel
- Double sided Cobra branding with center slit for hanging
- Care instructions: Machine wash cold. Do not iron. Hang dry only. Do not bleach.



COBRA TRI-FOLD TOWEL

UVP: 24,95€

STYLE	SIZE	MATERIAL
909600	OSFA	80% Polyester, 20% Polyamide

- Super Absorbent
- Carabiner
- Care Instructions: Machine wash cold. Do not iron. Hang dry only. Do not bleach.




COBRA BRANDED UMBRELLA

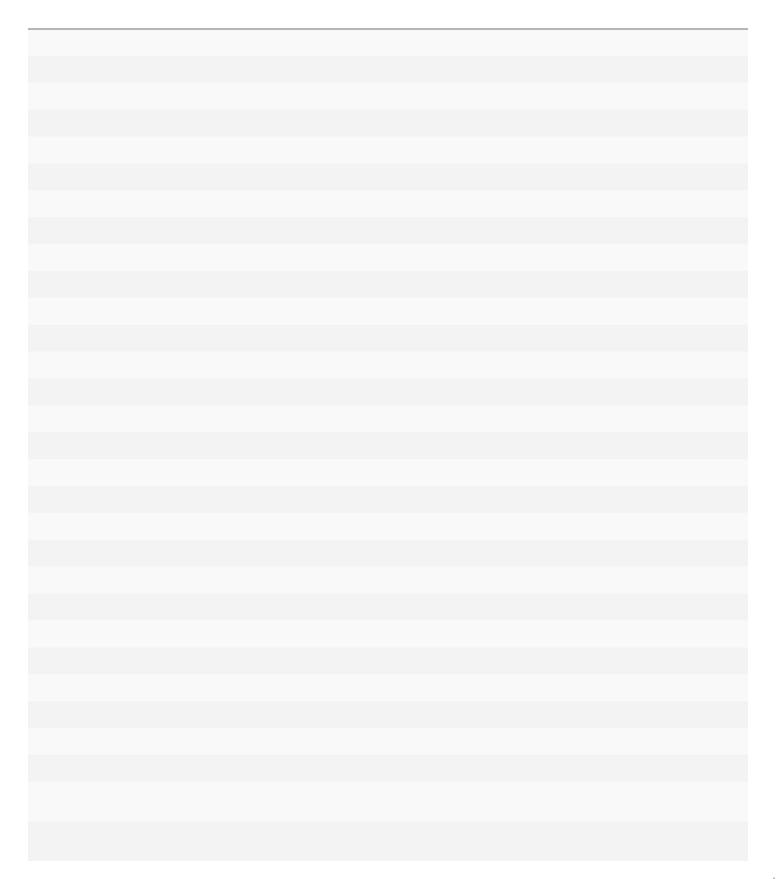
UVP: 69,95€

STYLE	SIZE	MATERIAL
909598	OSFA	80% Polyester, 20% Polyamide

- Reinforced fiberglass on primary, secondary, and tertiary ribs for durability
- Anti-slip silicone tip
- Cobra Golf branding

NOTES







PUMA SE I Puma Way 1 I 91074 Herzogenaurach I Tel.: 0800 7862225 I Customerservice-Golf-de@Cobrapumagolf.com OSTEUROPA: